Application Assurance

In This Section

This section provides an overview of Alcatel-Lucent's implementation of the Application Assurance service model.

Topics include:

- Application Assurance (AA) Overview on page 24
 - → Application Assurance: Inline Policy Enforcement on page 25
 - \rightarrow AA for Residential Subscriber Edge and VPN PE on page 26
 - → Fixed Residential Broadband Services on page 28
 - → Application-Aware Business VPN Services on page 33
 - → Adjunct Offline Content Processing on page 35
- Application Assurance System Architecture on page 37
 - \rightarrow AA ISA Resource Configuration on page 37
 - AA ISA Groups and Partitions on page 37
 - Redundancy on page 41
 - ISA Load Balancing on page 43
 - Asymmetry Removal on page 44
 - ISA Overload Detection on page 54
 - \rightarrow AA Packet Processing on page 56
 - Divert of Traffic and Subscribers on page 57
 - Application Identification on page 77
 - Statistics and Accounting on page 88
 - Application QoS Policy (AQP) on page 104
 - \rightarrow Per AA Subscriber Service Monitoring and Debugging on page 120
 - \rightarrow CPU Utilization on page 120
 - → CLI Batch: Begin, Commit and Abort Commands on page 121

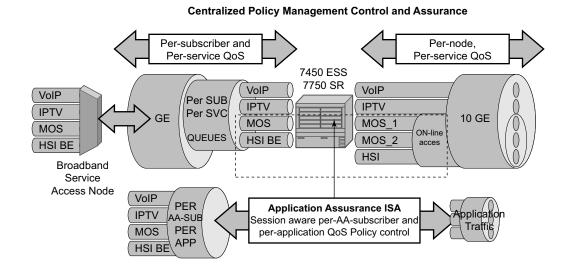
Application Assurance (AA) Overview

Network operators are transforming broadband network infrastructures to accommodate unified architecture for IPTV, fixed and mobile voice services, business services, and High Speed Internet (HSI), all with a consistent, integrated awareness and policy capability for the applications using these services.

As bandwidth demand grows and application usage shifts, the network must provide consistent application performance that satisfies the end customer requirements for deterministic, managed quality of experience (QoE), according to the business objectives for each service and application. Application Assurance (AA) is the enabling network technology for this evolution in the service router operating system.

Application Assurance, coupled with subscriber and/or VPN access policy control points enables any broadband network to provide application-based services. For service providers, this unlocks:

- The opportunity for new revenue sources.
- Content control varieties of service.
- Control over network costs incurred by various uses of HSI.
- Complementary security aspects to the existing network security.
- Improved quality of service (QoS) sophistication and granularity of the network.
- The ability to understand and apply policy control on the transactions traversing the network.



Application Assurance: Inline Policy Enforcement

Figure 2: AA ISA Inline Identification, Classification and Control

The integrated solution approach for Application Assurance recognizes that a per-AA-subscriber and per-service capable QoS infrastructure is a pre-condition for delivering application-aware QoS capabilities. Enabling per-application QoS in the context of individual subscriber's VPN access points maximizes the ability to monetize the application service, because a direct correlation can be made between customers paying for the service and the performance improvements obtained from it. By using an integrated solution there is no additional cost related to router port consumption, interconnect overhead or resilience to implement in-line applicationaware policy enforcement.

AA for Residential Subscriber Edge and VPN PE

Multiple deployment models are supported for integrating application assurance in the various subscriber edge and VPN PE network topologies. In all cases, application assurance can be added by in-service upgrade to the installed base of equipment rather than needing deploy and integrate a whole new set of equipment and vendors into the network for Layer 4-7 awareness.

Integrating Layer 4-7 application policy with the 7750 SR or 7450 ESS subscriber edge policy context is the primary solution to address both residential broadband edge or Layer 2/Layer 3 application aware business VPN. Placement of Layer 4-7 analysis at the distributed subscriber edge policy point simplifies AA deployments in the following ways:

- For residential markets, CO-based deployment allows deployment-driven scaling of resources to the amount of bandwidth needed and the amount of subscribers requiring application-aware functionality.
- For AA business VPNs, a network deployment allows large scale application functionality at a VPN provider edge access point, vastly reducing complexity, cost, and time to market required to offer application-aware VPN services.
- Traffic asymmetry is avoided. Any subscriber traffic usually passes through one CO subscriber edge element so there is no need for flow paths to be recombined for stateful analysis.
- PE integration provides a single point of policy enforcement.

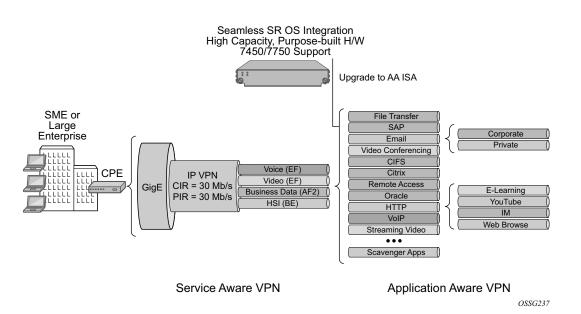


Figure 3: AA Deployment Topologies

There are residential topologies where it is not possible or practical to distribute ISAs into the same network elements that run ESM, including for legacy edge BRASs that still need Application Assurance policy (reporting and control) for the same internet services, and which needs to be aligned and consistent with the ESM AA policy. This is supported using transit AA subscribers, typically in the first routed element behind the legacy edge.

Application Assurance enables per AA-subscriber (a residential subscriber, or a Layer 2/Layer 3 SAP or spoke SDP), per application policy for all or a subset of AA subscriber's applications. This provides the ability to:

- Implement Layer 4-7 identification of applications using a multitude of techniques from a simple port-based/IP address based identification to behavioral techniques used to identify, for example, encrypted or evasive applications.
- Once identified, to apply QoS policy on either an aggregate or a per-AA-subscriber, perapplication basis.
- Provide reports on the identification made, the traffic volume and performance of the applications, and policies implemented.

An integrated AA module allows the SR/ESS product families to provide application-aware functions that previously required standalone devices (either in residential or business environment) at a fraction of cost and operational complexity that additional devices in a network required.

A key benefit if integrating AA in the existing IP/MPLS network infrastructure (as opposed to an in-line appliance) is the ability to select traffic for treatment on a granular, reliable basis. Only traffic that requires AA treatment is simply and transparently diverted to the ISA. Other traffic from within the same service or interface will follow the normal forwarding path across the fabric. In the case of ISA failure, ISA redundancy is supported and in the case no backup ISAs are available the AA traffic reverts to the normal fabric matrix forwarding, also known as "fail to fabric".

Deployment Case	System Divert ID	AA-Sub Type	App-Profile on:
Residential Edge	ESM Sub-ID	Subscriber (ESM)	Sub (prefix, not hosts)
Business Edge	L2/L3 SAP	SAP	SAP (Aggregate)
Residential Transit	Parent L3 SAP/ Spoke-SDP	Transit AA	Transit Sub
Spoke Attached Edge	Spoke SDP	Spoke SDP	Spoke SDP (Aggregate)

Table 3: Traffic Diversion to the ISA

Fixed Residential Broadband Services

Fixed residential HSI services as a single edge Broadband Network Gateway (BNG) or as part of the Triple Play Service Delivery Architecture (TPSDA) are a primary focus of Application Assurance performance, subscriber and traffic scale.

To the service provider, application-based service management offers:

- Application aware usage metering packages (quotas, 0-rating etc...)
- New revenue opportunities to increase ARPU (average revenue per user) (for gaming, peer-to-peer, Internet VoIP and streaming video, etc.).
- Fairness: Aligns usage of HSI network resources with revenue on a per-subscriber basis.
- Operational visibility into the application usage, trends, and pressure points in the network.

To the C/ASP, service offerings can be differentiated by improving the customer's on-line access experience. The subscriber can benefit from this by gaining a better application experience, while paying only for the value (applications) that they need and want.

Dual-Stack Lite – DS-Lite

Dual Stack Lite is an IPv6 transition technique that allows tunneling of IPv4 traffic across an IPv6-only network. Dual-stack IPv6 transition strategies allow service providers to offer IPv4 and IPv6 services and save on OPEX by allowing the use of a single IPv6 access network instead of running concurrent IPv6 and IPv4 access networks. Dual-Stack Lite has two components: the client in the customer network (the Basic Bridging BroadBand element (B4)) and an Address Family Transition Router (AFTR) deployed in the service provider network.

Dual-Stack Lite leverages a network address and port translation (NAPT) function in the service provider AFTR element to translate traffic tunneled from the private addresses in the home network into public addresses maintained by the service provider. On the 7750SR, this is facilitated through the Carrier Grade NAT function.

When a customer's device sends an IPv4 packet to an external destination, DS-Lite encapsulates the IPv4 packet in an IPv6 packet for transport into the provider network. These IPv4-in-IPv6 tunnels are called softwires. Tunneling IPv4 over IPv6 is simpler than translation and eliminates performance and redundancy concerns.

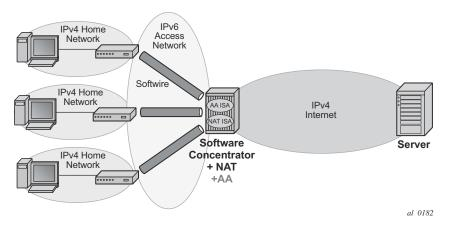


Figure 4: DS-Lite Deployment

The IPv6 source address of the tunnel represents a unique subscriber. Only one tunnel per customer (although more is possible), but the IPv6 addresses cannot overlap between different customers. When encapsulated traffic reaches the softwire concentrator, the device treats the source-IP of the tunnel to represent a unique subscriber. The softwire concentrator performs IPv4 network address and port translation on the embedded packet by re-using Large Scale NAT and L2-Aware NAT concepts.

Advanced services are offered through Application Assurance multi service ISA to the DS-Lite connected customers. Subscribers' traffic (ESMs or transit-ip) are diverted to AA-ISA for L3-L7

identification / classifications, reporting and control based on the IPv4 packets (transported within the IPv6 DS-Lite tunnel). This AA classification, reporting and control of subscribers' traffic take effect before any NAT44 functions. In other words, AA sites on the subscriber side of NAT44.

The absence of a control protocol for the IP-in-IP tunnels simplifies the operational/management model, since any received IPv6 packet to the AA-ISA can be identified as a DS-Lite tunneled packet if:

- protocol 4 in the IPv6 header, and
- the embedded IP packet is IPv4 (inside).

Fragmented IPv4 are supported only if tunneled through non-fragmented IPv6 packets.

Fragmentation at the IPv6 layer is not supported by AA-ISA (when used to tunnel fragmented or non-fragmented IPv4 packets). These packets are cut-through with sub-default policy applied with a possibility of re-ordering.

If DSCP AQP action is applied to DS-Lite packet, both IPv4 and IPv6 headers are modified. AQP mirroring action is applied at the IPv6 layer. All collected statistics include the tunnel over-head bytes (also known as IPv6 header size).

6to4 /6RD

6RD/6to4 tunneling mechanism allows IPv6 sites to communicate over an IPv4 network without the need to configure explicit tunnels, as well as and for them to communicate with native IPv6 domains via relay routers. Effectively, 6RD/6to4 treats the wide area IPv4 network as a unicast point-to-point link layer. Both ends of the 6RD/6to4 tunnel are dual-stack routers. Because 6RD/ 6to4 does not build explicit tunnels, it scales better and is easier to manage after setup

6to4 encapsulates an IPv6 packet in the payload portion of an IPv4 packet with protocol type 41. The IPv4 destination address for the encapsulating IPv4 packet header is derived from the IPv6 destination address of the inner packet (which is in the format of 6to4 address) by extracting the 32 bits immediately following the IPv6 destination address's 2002:: prefix. The IPv4 source address in the encapsulating packet header is the IPv4 address of the outgoing interface (not system IP address).

6RD is very similar to 6to4. The only difference is that the fixed 2002 used in 6to4 prefix is replaced by a configurable prefix.

An important deployment of 6RD/6to4 deployment is in access network as shown in Figure 5

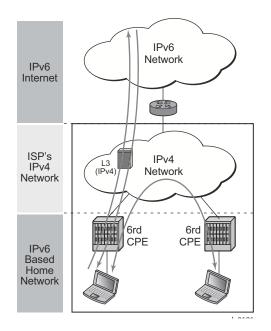


Figure 5: 6to4 in Access Network Deployment

To provide IPv6 services to subscribers, 6RD is deployed in these access networks to overcome the limitations of IPv4 only access network gear (for example, DSLAMs) with no dual stack support.

From an AA-ISA point of view, deployment of 6RD in the access network is similar to that of the general deployment case between IPv6 islands with the added simplification that each 6RD tunnel carries traffic of a single subscriber.

When AA-ISA sees an IPv4 packet with protocol type 41 and a payload that includes IPv6 header, it detects that this is a 6rd/6to4 tunneled packet.

AA-ISA detects, classifies, reports, and applies polices to 6rd/6to4 packet for the following ESM, SAP, spoke-SDP, and transit-IP (ip-policy) AA subscriber types. See Table 4 for further details:

Service aa-sub	EPIPE	VPLS	IES	VPRN	IPIPE
ESM	N/A	Х	Х	Х	N/A
SAP	Х	Х	Х	Х	Х
Spoke-Sdp	Х	Х	Х	Х	Х

Table 4: Polices to 6rd/6to4 Packet

OS Multi-Service ISA Guide

Application Assurance (AA) Overview

Service aa-sub	EPIPE	VPLS	IES	VPRN	IPIPE
parent-SAP					
parent-Spoke Sdp					
transit-sub (ip- policy)	N/A	N/A	Х	Х	N/A
transit-sub (prefix policy)					

Table 4: Polices to 6rd/6to4 Packet

Fragmented IPv6 are supported only if tunneled through non-fragmented IPv4 packets.

Fragmentation at the IPv4 layer is not supported by AA-ISA (when used to tunnel fragmented or non-fragmented IPv6 packets). These packets are cut-through with sub-default policy applied with a possibility of re-ordering.

If the packet has IPv4 options then AA-ISA will not look into the IPv6 header. The packet will be classified as IPv4 "unknown TCP/UDP". Furthermore, TCP/UDP checksum error detection is only applied for IPIPE and routed services.

If DSCP AQP action is applied to 6RD6to4 packets, both IPv4 and IPv6 headers are modified. AQP mirroring action is applied at the IPv4 layer. All collected statistics include the tunnel overhead bytes, aka. IPv4 header size.

Application-Aware Business VPN Services

AA for business services can be deployed at the Layer 2 or Layer 3 network provider edge (PE) policy enforcement point for the service or at Layer 2 aggregation policy enforcement point complimentary to the existing Layer 3 IP VPN PE. In a business environment, an AA-subscriber represents a VPN access point. A typical business service can have a much larger average bandwidth rate then the residential service and is likely to have a smaller AA-subscriber count than a residential deployment.

Up to seven active ISAs can be deployed per PE, each incrementally processing up to 10Gbps. The in-network scalability is a key capability that allows a carrier to be able to grow the service bandwidth without AA throughput affecting the network architecture (more edge nodes, application-aware devices).

Application-aware Layer 2 and Layer 3 VPNs implemented using AA ISA equipped 7750 SR/ 7450 ESS together with rich network management (5620 SAM, 5750 RAM, end customer application service portals) give operators a highly scalable, flexible, and cost effective integrated solution for application-based services to end customers. These services may include:

- Rich application reporting with VPN, access site visibility.
- Right-sizing access pipes into a VPN service to improve/ensure application performance.
- Application-level QoS (policing, session admission, remarking, etc.) to ensure application-level performance, end-customer QoE objectives are met.
- Value-added services such as application verification, new application detection, application mirroring.
- Performance reporting for real time (RTP) and non-real time (TCP) based applications.
- Dual Stack IPv4 IPv6 support.
- Control unauthorized or recreational applications by site, by time of day.

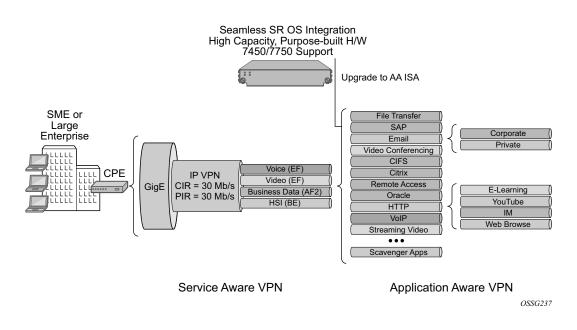


Figure 6: AA BVS Services Integrated into the Provider Edge

Adjunct Offline Content Processing

Some deployments require specialized offline processing not provided by the 7750 SR/7450 ESS AA. An example of such processing is Lawful Intercept (LI) traffic content processing or using an offline appliance. To enable such capabilities in a highly-scalable fashion that minimizes traffic seen by the offline device, the 7750 SR/7450 ESS AA allows operators to use an AQP action to mirror traffic conditioned by both application and AA subscriber context, so detailed content processing equipment generally needs to see the entire traffic stream for a given application, therefore, the entire application's traffic is mirrored including packets that have not yet been identified. Optionally, only traffic positively identified can be mirrored as well.

Although similar functionality could be achieved by mirroring service or a SAP, the total bandwidth and added complexity that an offline appliance would need to handle extra bandwidth makes such a solution more costly and harder to scale.

Since the application mirroring is an additional function independent from all other AA functions provided on the ESS/SR, the in-line deployed AA ISA modules not only reduces the amount of traffic the offline device must see, but also allows in-line policy enforcement actions with application awareness once the offline devices triggers such a policy change. For example, AA subscriber traffic for an application or applications being mirrored can be quarantined while the remaining traffic remains unaffected.

Figure 7 depicts an example of application mirroring to a specialized offline appliance for further processing.

- 1. AA subscriber traffic contains applications requiring specialized offline appliance processing that requires Layer 2 Layer 7 application identification.
- 2. AA ISA with AQP configured:

Match:

→ Application for offline processing for selected subscribers (downstream only, upstream only, or both).

Action:

- \rightarrow Mirror source for application's IP packets into a mirror service configured on a router.
- 3. Specialized appliance sees only the required traffic and performs the desired offline processing.

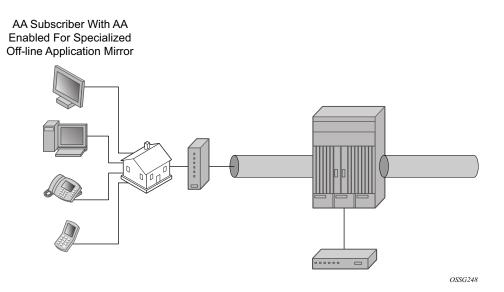


Figure 7: AA Mirroring for offline Specialized Appliance Processing

Application Assurance System Architecture

AA ISA Resource Configuration

AA ISAs are flexible embedded, packet processing resource cards that require configuration such that services may be associated with the resources. This includes assigning ISAs to groups, optionally defining group partitions, and setting the redundancy model. Load balancing is affected by how ISAs are grouped.

AA ISA Groups and Partitions

An AA ISA group allows operators to group multiple AA ISAs into a single logical group for consistent management of AA resources and policies across multiple AA ISA cards configured for that group.

Multiple AA ISA Groups

An AA ISA group allows operators to group multiple AA ISAs into one of several logical groups for consistent management of AA resources and policies across multiple AA ISA cards configured for that group. The following operations can be performed at the group level:

- Define one or multiple AA ISA groups to allow AA resource partitioning/reservation for different types of AA service.
- Assign physical AA ISAs to a group.
- Select forwarding classes to be diverted for inspection by the AA subscribers belonging to the group and select the AA policy to be applied to the group.
- Configure redundancy and bypass mode features to protect against equipment failure.
- Configure QoS on IOMs which host AA ISAs for traffic toward AA ISAs and from AA ISAs.
- Configure ISA capacity planning using low and high thresholds.
- Enable partitions of a group.
- Configure the ISA traffic overload behavior for the group to either backpressure to the host IOM (resulting in possible network QoS-based discards) or to cut-though packets through the ISA without full AA processing. Cut-through is typically enabled for AA VPN groups but not for residential groups.

Residential services is an example where all AA services might be configured as part of a single group encompassing all AA ISAs, for operator-defined AA service. This provides management of

common applications and reporting for all subscribers and services, with common or per customer AQP (using ASOs characteristics to divide AA group's AQP into per app-profile QoS policies).

Multiple groups can be further used to create separate services based on different sets of common applications, different traffic divert needs (such as for capacity planning) or different redundancy models. Cases where multiple groups might be used can include:

- For mix of residential and business customers.
- Among different business VPN verticals.
- For business services with a common template base but for different levels of redundancy, different FC divert, or scaling over what is supported per single group.
- System level status statistics have AA ISA group/partition scope of visibility.

AA Group Partitions

VPN-specific AA services are enabled using operator defined partitions of an AA Group into AA policy partitions, typically with one partition for each VPN-specific AA service. The partition allows VPN specific custom protocols/application/application group definition, VPN specific policy definition and VPN specific reporting (some VPNs with volume-only reports, while others with volume and performance reports). Each partition's policy can be again divided into multiple application QoS policies using ASOs.

The use of ISA groups and partitions also improves scaling of policies, as needed with VPN-specific AA policies.

If partitions are not defined, all of the AA group acts as a single partition. When partitions are configured, application identification, policy and statistics configuration applies only to the given partition and not any other partitions configured under the same AA group.

The definition of application profiles (and related ASO characteristics/values) are within the context of a given partition (however, application profiles names must have node-wide uniqueness)

The definition of applications, application groups and AQP are also specific to a given partition. This allows:

- The definition of unique applications and app-groups per partition.
- The definition of AQP policy per partition.
- The definition of common applications and app-groups per partition with per partition processing and accounting.

Partitions also enable accounting/reporting customization for every AA subscriber associated with a partition, for example:

- The ability to define different types of reporting/accounting policies for different partitions in a single AA group, such as uniquely define which application, protocols, app groups are being reported on for every AA subscriber that uses a given partition.
- AA group level protocol statistics with partition visibility (for example, protocol counts reported for each partition of the group separately).

The system provides independent editing and committing of each partition config (separate begin/ commit/abort commands).

Policer templates allow group-wide policing, and can be referenced by partition policies.

Bypass Modes

If no active AA ISA is available (for example, due to an operational failure, misconfiguration) the default behavior is to forward traffic as if no AA was configured, the system does not send traffic to the AA ISA (equivalent to fail to closed). Alarms are raised to flag this state externally. There is an optional "fail to open" feature where AA ISA service traffic is dropped if no active AA ISA is present (such as no AA ISA is present and operationally up).

Redundancy

AA ISA group redundancy is supported, to protect against card failure and to minimize service interruption during maintenance or protocol signature upgrades.

No AA ISA Group Redundancy

AA can be configured with no ISA redundancy within the AA group. All AA ISAs are configured as primary with no backup (up to the limit of active AA ISAs per node). There is no fault state indicating that a spare AA ISA is missing. If a primary is configured but not active, there will be a "**no aa-isa**" fault.

Failure to Fabric

In the event that no ISA redundancy is deployed or insufficient ISAs are available for needed sparing, the system implements "failure to fabric". When the ISA status shows the ISA is not available and there is no redundant ISA available, the ingress IOMs simply do not divert the packets that would have been sent to that ISA, but instead these proceed to the next hop directly across the fabric. When the ISA becomes available, the divert eligible packets resume divert through the ISA. This behavior is completely internal to the system, without affecting the forwarding or routing configuration and behavior of the node or the network.

N+1 AA ISA Card Warm Redundancy

The system supports N+1 AA ISA equipment warm redundancy (N primary and 1 backup). If a backup is configured and there is no ISA available (a primary and backup failed), there will be a "**no aa-isa**" fault. The backup AA ISA is pre-configured with isa-aa.tim and the group policies. Datapath traffic is only sent to active AA ISAs, so the backup has no flow state. If a backup ISA is unavailable, there will be a "backup missing" fault.

An AA subscriber is created and assigned to a primary AA ISA when an application profile is assigned to a subscriber, SAP, or spoke SDP. By default, AA subscribers are balanced across all configured primary AA ISAs.

Upon failure of a primary AA ISA, all of its AA subscribers and their traffic are operationally moved to the newly active backup AA ISA but the current flow states are lost (warm redundancy). The new AA ISA will identify any session-based active flows at a time of switchover as an **existing** protocol, while the other flows will be re-identified. The **existing** protocol-based application filters can be defined to ensure service hot redundancy for a subset of applications. Once the backup AA ISA has taken control, it will wait for operator control to revert activity to the failed primary AA ISA module.

The user can disable a primary AA ISA for maintenance by triggering a controlled AA ISA activity switch to do the AA ISA software field upgrade (a shutdown of an active AA ISA is recommended to trigger an activity switch).

The activity switch experiences the following AA service impact:

- All flow states for the primary ISA are lost, but existing flows can be handled with special AQP rules for the existing flows by the newly active backup AA ISA until sessions end.
- All statistics gathered on the active AA ISA since the last interval information that was sent to the CPM will be lost.

ISA Load Balancing

Capacity-cost based load balancing allows a cost to be assigned to diverted AA subscribers (by the app-profile). Load Balancing uses the total allocated costs on a per-ISA basis to assign the subscriber to the lowest sum cost ISA resource. Each ISA supports a threshold as the summed cost value that notifies the operator if or when capacity planning has been exceeded.

The load balancing decision is made based on the AA capacity cost of an AA subscriber. The capacity cost is configured against the app-profile. When assigning a new diverted aa-sub to an ISA, the ISA with the lowest summed cost (that also has sufficient resources) is chosen. Examples of different load-balancing approaches that may be implemented using this flexible model include:

- aa-sub count balancing Configure the capacity cost for each app-profile to the same number (for example, 1).
- aa-sub stats resource balancing Configure the capacity cost to the number of stats collected for AA subscribers using the app-profile. This might be used if different partitions have significantly different stats requirements.
- Bandwidth balancing Configure the capacity cost to the total bandwidth in both directions (in kbps) expected for those AA subscribers. This might be used if different AA subscribers have highly varying bandwidth needs.

Load balancing operates across ISAs with in an AA group, and will not balance across groups. The system will ensure that app-profiles assigned to AA subscribers (ESM subscribers, SAPs and spoke SDPs) that are within a single VPLS/Epipe/IES/VPRN service are all part of the same AA group (partitions within an AA group are not checked/ relevant).

Users can replace the app-profile assigned to an AA subscriber with another app-profile (from the same group/partition) that has a different capacity cost.

Regardless of the preferred choice of ISA, the system takes into account.

- Per previous releases, resource counts have per-ISA limits. If exceeded on the ISA of choice, that ISA cannot be used and the next best is chosen.
- Divert IOM service queuing resources may limit load-balancing. If queuing resources are exhausted, the system attempts to assign the aa-sub to the ISA where the first AA subscriber within that service (VPLS/Epipe) or service type (IES/VPRN) was allocated.

For prefix transit AA subscriber deployments using the remote-site command, traffic for the remote transit subs are processed a second time. The ISA used by the parent AA-sub will be used by all transits within the parent. In remote-site cases there may be a need to increase capacity cost of parent since the transits stay on same ISA as the parent.

Prefix transit AA-subs are all diverted to the same Group and partition as the parent SAP.

Asymmetry Removal

Asymmetry removal is a means of eliminating traffic asymmetry between a set of multi-homed SAP or spoke-sdp endpoints. This can be across endpoints within a single node or across a pair of inter-chassis link connected routers. Asymmetry means that the two directions of traffic for a given flow (to-sub and from-sub) take different paths through the network. Asymmetry removal ensures that all packets for each flow, and all flows for each AA subscriber are diverted to a given AA ISA.

Traffic asymmetry is created when there are multi-homed links for a given service, and the links are simultaneously carrying traffic. In this scenario packets for flows will use any reachable paths, thus creating dynamic and changing asymmetry. Single node or multi-chassis asymmetry removal is used for any case where traffic for an AA subscriber may be forwarded over diverse paths on active AA divert links in a multi-homed topology. This includes support for SAP/spoke AA subscribers as well as business and residential transit AA subscribers within the diverted service.

Asymmetry removal must be implemented in the first routed hop on the network side of the subscriber management point, such that there will be a deterministic and fixed SAP / spoke-SDP association between the downstream subscriber management the parent divert service.

Asymmetry removal allows support for the SAP or spoke SDPs to the downstream element to be multi-homed on active links to redundant PE AA nodes as shown in Figure 8:

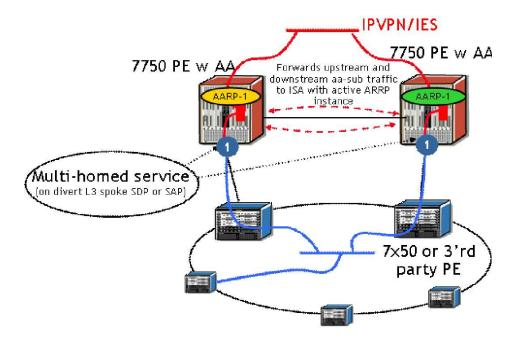


Figure 8: Transit Sub SAP/Spoke SDP Multi-Homing with Asymmetry

AA for transit-ip subscribers is commonly deployed behind the point of the subscriber policy edge after aggregation. This includes cases where AA needed is behind:

- Any 7x50 node running ESM but where there is not desire, need or space to deploy distributed AA-ISAs.
- Legacy BRAS that do not support integrated application policy.

Asymmetry removal also allows a VPN site (Figure 9) to be connected with multi-homed, dualactive links while offering AAN services with the ISA:

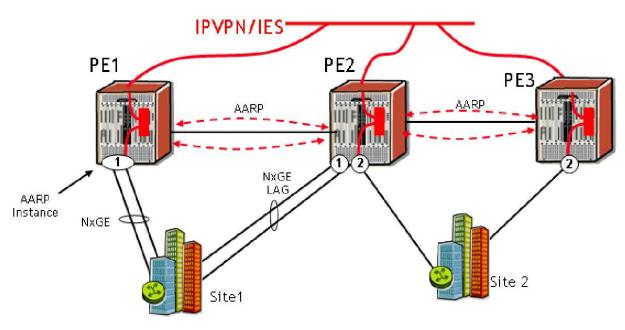


Figure 9: VPN Site Multi-Homing with Asymmetry

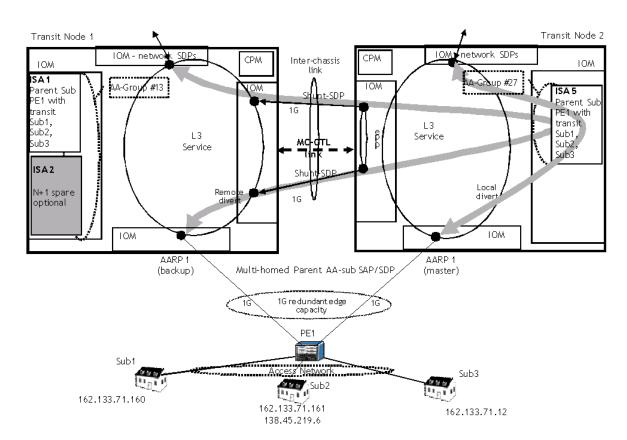
Asymmetry removal is supported for Layer 3 AA divert services:

- IES SAP and spoke SDP
- VPRN SAP and spoke SDP

When asymmetry exists between multi-chassis redundant systems, Ipipe spoke SDPs are used to interconnect these services between peer nodes over an Inter-Chassis Link (ICL).

Asymmetry removal supports multiple endpoints of a service with a common AARP instance, with a primary endpoint assigned the app-profile (and transit policy for transit subs). The remaining endpoints are defined as secondary endpoints of the AARP instance. All SAP or spoke endpoints within a given AARP instance are load balanced to the same ISA in that node. Multi-

endpoint AARP instances allow single-node asymmetry removal and multi-chassis asymmetry removal with multiple active links per node.



Asymmetry Removal Overview

Figure 10: Multi-Chassis Asymmetry Removal Functional Overview

For a Multi-homed parent AA-sub, the parent SAP/SDP that is Active/Inactive per chassis is agreed by the inter-chassis AA Redundancy Protocol (AARP). For single node multi-homed endpoints, the AARP state is determined within a single node, as explained later in the AARP operational states section.

- Divert AA-subs are cost-based load balanced across ISAs in each chassis/AA group (node-local decision).
- Divert AA-sub multi-homed pairing is supported by AA Redundancy Protocol (AARP) over inter-chassis link.
 - \rightarrow The same AARP ID is assigned to the divert SAP in both nodes.

- \rightarrow AARP state in one node is master when all AARP conditions are met.
- \rightarrow Packets arriving on node with the master AARP ID divert locally to ISA.
- → From sub packets on a node with backup AARP ID remote diverted over the subscriber side shunt, appearing to the ISA as if it was a local packet from the AA-sub and returned to the network side interface spoke SDP shunt after ISA processing.o To-sub packets on node with backup AARP ID remote divert over the network side shunt, appearing to the ISA as if it was a local network side divert packet for the AA-sub, then returned to the subscriber side interface spoke-sdp shunt after ISA processing.
- \rightarrow All packets are returned to the original node for system egress (sent back over the inter-chassis shunts).
- If ISA N+1 sparing is available in a node, ISA sparing activates before AARP activity switch.
- Supports asymmetry for business SAPs and spoke SDPs, with or without transit AA subs.
- The AARP master-selection-mode is in minimize-switches mode by default, which is non-revertive and does not factor endpoint status. This can be configured per AARP instance using the master-selection-mode. The priority-rebalance configuration will rebalance based on priority once the master failure condition is repaired. The inter-chassis-efficiency mode does priority based rebalance and includes the EP status for cases where an AARP activity switch is preferred to sustained ICL traffic load (when peer nodes are geographically remote).

Failure Modes

Failure modes include the following:

- AARP infrastructure failure including shunts: For AARP to remove asymmetry, the AARP link must be synchronized between peers and all components of the Shunts (iPipe shunts and interface shunts) must be up and operational. If any of those components has failed, each AARP Id operates as standalone and diverts locally. Asymmetry is not removed.
- Failure of one of the interfaces to the dual homed site: routing will move all traffic to the remaining link/node, if this is the master AARP peer node no action is required. For any traffic the backup node, inter-chassis shunting will be used. There is no change to the AARP master/backup state. Traffic will still be processed by the same ISA as before the failure.
- Network reachability fails to master AARP node: AARP node loses reachability on the network side. This does not trigger an AARP activity switch, the shunt is used to move traffic from the backup node to the master node for the duration of the reachability issue. Routing should take care of traffic reconvergence. However, if the peer AARP is also not reachable, both nodes go on standalone mode and there is no asymmetry removal.

• Master AA-ISA failure: AARP activity will flip for all the master AARP instances linked to this local ISA if there is no local spare available. Any traffic arriving on the node with the failed ISA will use the shunt to reach the master ISA.

AARP Peered Node/Instance Configuration

The multi-homed diverted AA-sub in each peer node must be configured with the following parameters set in each node of the peer pair as follows:

- Service ID Node specific
- Interface Node specific
- SAP or spoke/SDP ID Node specific
- AA-group ID Node specific
- App-profile name Content must be same in both peers to not affect behavior, recommend using same name and content
- Transit policy ID Same in both (only applies if transits are used)
- AARP ID Same in both
- shunt-sdp *sdp-id:vc-id* Node specific but must properly cross-connect the local AA-sub service with the peer Ipipe/service shunt interface in order to operate properly for asymmetry removal for remote divert traffic. Peer AARPs will stay in standalone mode until cross-connect is configured properly.
- Master-selection mode same in both.
- Other ISA-AA group configuration Same in both, including fail-to, divert FC, etc.
- IOM traffic classification into a FC Same in both (can affect AA divert since this is conditioned by the FC). This includes sub side, network side and shunt IOMs.

AARP operation has the following required dependencies:

- For multi-chassis, shunt links are configured and operationally Up.
- For multi-chassis, peer communications established.
- Dual-homed SAP/spoke configured.
- app-profile configured against SAP/spoke with divert (making the sub an aa-sub). This endpoint is called the primary endpoint if more than one endpoint is configured for an AARP instance.
- All endpoints within an AARP instance must be of the same type (SAP or spoke).
- All endpoints with an AARP instance must be within the same service.

Multi-Chassis Control Link (MC-CTL)

A multi-chassis control link is automatically established between peer AARP instances to exchange configuration and status information. Information exchanged includes configured service, protecting sap/spoke, redundant-interface name, shunt-sdp, app-profile, priority and operational states.

AARP requires configuration of the peer IPv4 system address in order to establish a session between the two node's system IPv4 addresses.

Multi-Chassis Datapath Shunts

When traffic needs to be remotely diverted it flows over shunts that are provisioned as *sdp-id:vc-id* between the dual-homed aa-sub local service an a remote vc-switching Ipipe.

Subscriber to Network Direction

The traffic is either handled locally (diverted to a local ISA when the AARP state is Master) or at the peer 7750 SR (redirect over the shunt Ipipe when the local AARP state is Backup or Remote). When traffic arrives on the subscriber side spoke SDP of the shunt-Ipipe, the system uses the AARP ID of the Ipipe to associate with an app-profile, hence triggering Ipipe divert. It is diverted to the same ISA used to service the dual-homed SAP/spoke SDP. The ISA then treats this traffic the same as if it was received locally on the dual-homed SAP/spoke SDP context. After ISA processing, the traffic returns on the network side of the Ipipe to the peer. When the traffic returns to the original 7750 SR, the shunt Ipipe terminates into the routed service and it makes a new routing decision.

Network to Subscriber Direction

The traffic is either handled locally (diverted to a local ISA when the AARP state is Master) or at the peer 7750 SR (remote divert over the shunt Ipipe when the local AARP state is Backup or Remote). When traffic arrives on the shunt Ipipe from the peer with an AARP ID and associated app-profile, it is diverted through AA on the way to the subscriber-side spoke SDP. After AA processing, the traffic returns on the subscriber side of the Ipipe to the peer. When the traffic returns to the original 7750 SR, the shunt Ipipe terminates into the routed service and it makes a new routing decision to go out the dual-homed SAP/spoke SDP.

AARP Operational States

In single node operation, there are 2 operational states, Master or Standalone. A single node AARP instance is Master when all these conditions are met, otherwise AARP is in the standalone state with is no asymmetry removal occurring:

- Dual-homed (primary) and dual-homed-secondary endpoints are configured
- Divert Capability is Up
- App Profile is diverting
- AA-Sub is configured

With multi-chassis operation there are 4 operational states for an AARP instance: master, backup, remote and standalone.

 Master — In multi-chassis operation, an AARP instance can only become operationally Master when the inter-chassis link datapath is operational and the control path is or was up, the received peer node status indicating the peer's AARP instance and similar dependencies is or was up, and the AARP priority is higher than the peer. When the priority is equal then higher system interface IP address is used as a tiebreak.

The Master state will be immediately switched to Remote for AARP related failures that result in the instance being not ready. ICL datapath shunt SDP failures will cause the peer AARP go standalone. A shunt/Ipipe SDP failure is determined by the failure detection protocol used (BFD on routes, keep-alive on SDPs, LDP/RSVP, etc.).

When a SAP/spoke SDP with an AARP instance is shutdown nothing changes for AARP, as packets can still use the AARP interface. When the SAP/spoke SDP is deleted, AARP will be disassociated the from the spoke SDP/SAP before deleting. The AARP instance will still exist after deleting the sap/spoke but without an association to an aa-sub, the AARP state will to go standalone.

- Backup Backup is the AARP state when all required conditions of the AARP instance are met except the master/backup priority evaluation.
- Remote When an AARP instance is operating with remote divert set for the protecting SAP/spoke aa-sub. The peer AARP instance is the Master, there is no Backup as the local system is not ready. This state is entered as a result of a failure in a local resource on the AARP instance, which triggers the divert traffic to the remote peer, such as a ISA failure without ISA backup). AA-sub traffic is diverted over shunts to the peer.
- Standalone AARP is not operational between the multi-chassis pair, with AA operating with local AA divert to the ISAs within that node. There is no Master or Backup. This is the starting initial state for the AARP instance, or as a result of a failure in a dependant ICL resource (MC-CTL communication link or shunt down).

An AARP instance activity switch is when one node moves from Master to remote or backup mode, with the peer node becoming Master. This can occur on a per-instance basis using the re-

evaluate tool, or for all instances on an ISA that fails. On an AARP activity switch, AA divert changes from local to remote (or vice versa) such that any given packet will not been seen by both nodes, resulting in no missed packet counts or double counts against the aa-sub.

AARP activity is non-revertive, in order to maximize the ID accuracy of flows. When an AARP instance toggles activity, packets are diverted to the newly active divert ISA and are processed as new flows, which for mid-session flows will often result in "unknown" traffic ID until those flows terminate. When the condition that triggered the AARP activity switch is resolved and the instance remains in backup state, in order to not cause an additional application ID impacting event. This is consistent with AA N+1 ISA activity switches.

Because AA ISA availability is a criteria for AARP switches, any ISA failure or shutdown will move all AARP instance activity to ISAs in the master peer nodes, such as during software upgrades of ISAs. Depending on the nature of the failure or sequence of an upgrade procedure, all AA traffic may be processed by ISAs in one of the peers with no traffic being processed by ISAs on the other node.

If it is desired to rebalance the ISA load between the peer nodes, there is a **tools perform application-assurance aarp** *aarp-id* **force-evaluate** command will re-run AARP activity evaluation on a per-ISA basis to determine Master/Backup AARP based on configured priority.

Table 5 shows the interaction and dependencies between AARP states between a local node and its peer:

Local AARP Operation State	Peer AARP Operational State	Description
Master	Backup	 Inter-Chassis Link (ICL) Communication established between AARP peers. AARP dependent resources are up (to-sub/from-sub shunt, aarp control link, dual-homed SAP/spoke SDP). AARP instances have negotiated initial state assignment using configured priority/system IP address. AA service is available for the dual-homed SAP/spoke sub- scriber. All to-sub/from-sub traffic specific to the dual-homed SAP/ spoke SDP will be serviced on the local node. Peer node is available to takeover in the event of a AA ser- vice failure on the local node. Asymmetry is removed for the dual-homed SAP/spoke sub- scribers, serviced by AA on the local (master) node.
Master	Remote	Same as Master/Backup except:AA service is available on the local node. AA service is unavailable on the peer node.
Standalone	Standalone	 Initial state of the AARP instances upon creation or a result of a failure in any of the AARP dependent resources. All to-sub/from-sub traffic for the dual-homed sap/spoke will be serviced on each node independently. aarp instance operational state is outOfService on both sides. Asymmetry is not removed for the dual-homed SAP/spoke subscribers (traffic ID is not optimal).

Table 5: Interaction and Dependencies Between AARP States

ISA Overload Detection

Capacity cost resource counting does not have a hard per-ISA limit, since the cost values are decoupled from actual ISA resources. However, the value of the total summed cost per-ISA can be reported, and a threshold value can be set which will raise an event when exceeded.

ISA capacity overload detection and events are supported within the system resource monitoring / logging capabilities if the traffic and resource load crosses the following high and low load thresholds on a per-ISA basis:

- ISA capacity cost
- Flow table consumption (number of allocated flows)
- Flow setup rate
- Traffic volume
- Host IOM egress weighted average shared buffer pool use (within the egress QoS configuration for each group). These thresholds are also used for overload cut-through processing

While an app-profile is assigned to AA subscribers, the capacity-cost for that app-profile can be modified. The system makes updates in terms of the load balancing summary, but this does not trigger a re-balance.

In the absence of user configuration, the App-profile default capacity cost is 1. The range for capacity cost is 1 - 65535 (for example, for bandwidth based balancing the value 100 could represent 100kbps). Note that 0 is an invalid value.

If the re-balancing of AA subscribers is required (for instance after the addition of new ISAs), there is a **tools** command to rebalance AA subscribers between ISAs within a group. Rebalance affects which AA subs divert to which ISAs based on capacity cost. Transit subs cannot be rebalanced independent of the parent (they move with the parent divert). The system attempts to move aa-subs from the most full ISA to the least full ISA based on the load balancing mode. If the load becomes balanced or an aa-sub move fails due to ISA resources or divert IOM service queuing resources, the load balancing terminates.

Alternatively, load balancing can be manually accomplished by the AA subscriber being removed and re-added. This will trigger a load balancing decision based on capacity-cost. For all AA subscriber types, this can be accomplished by removing and re-applying the AA subscriber's appprofile. In the case of ESM AA subscribers, shutting down and re-enabling either sub-sla-mgmt or the host(s) will have the same effect. Dynamic ESM AA subscribers will re-balance naturally over time as subscribers come and go from the network.

For transit AA subscriber deployments, the parent divert SAPs are load-balanced based on AA capacity cost from the app-profile configured against the SAP/SDP. The parent capacity cost should be configured to represent the maximum expected cost when all transit subs are present.

All traffic not matching a configured transit subscribers is dealt with as a member of the parent SAP and according to its app-profile.

AA Packet Processing

There are four key elements of Application Assurance packet processing (Figure 11):

- 1. Divert: Selection of traffic to be diverted to the AA ISA.
- 2. Identification of the traffic on a per flow (session) basis.
- 3. Reporting of the traffic volume and performance.
- 4. Policy treatment of the identified traffic.

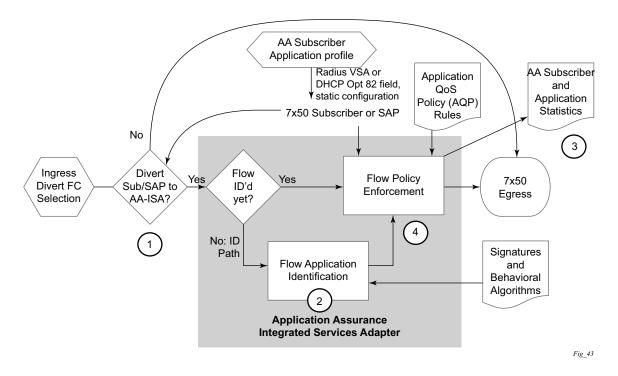


Figure 11: Application Assurance Functional Components

Divert of Traffic and Subscribers

Any traffic can be diverted for application-aware processing. Application Assurance is enabled through the assignment of an application profile as part of either an enhanced subscriber management or static configuration. This process enables the AA functionality for all traffic of interest to and from a given subscriber/SAP/spoke SDP. Which traffic is deemed of interest, is configured through an AA ISA group-specific configuration of forwarding classes (FCs) to be diverted to AA and enabled on a per subscriber/SAP/spoke SDP using application profiles.

Figure 12 shows the general mechanism for filtering traffic of interest and diverting this traffic to the appropriate AA ISA module residing on an IOM (referred as the host IOM). This traffic management divert method applies to both bridged and routed configurations.

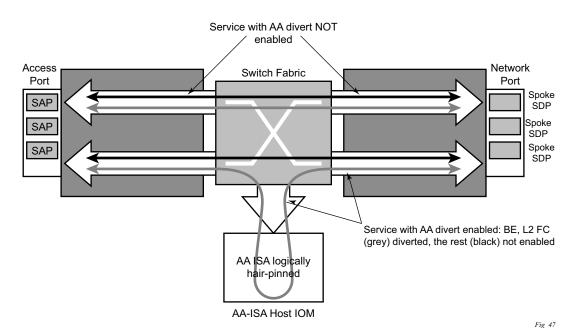


Figure 12: Application Assurance Ingress Datapath

For a SAP, subscribers with application profiles enabling AA, the traffic is diverted to the active AA ISA using ingress QoS policy filters, identifying forwarding and sub-forwarding classes that could be diverted to the Application Assurance. Only single point (SAP, ESM subscriber, spoke SDP) configuration is required to achieve divert for both traffic originated by and destined to a given AA subscriber. Diversion (divert) to the AA ISA is conditional based on the AA ISA status (enabled, failed, bypassed, etc.).

Unless the AA subscriber's application profile is configured as "divert" using Application Profiles and the FC is selected to be diverted as well, the normal ingress forwarding occurs. Traffic that is filtered for divert to AA ISAs is placed in the appropriate location for that system's AA ISA destination.

Users can leverage the extensive QoS capabilities of the router when deciding what IP traffic is diverted to the Application Assurance system for inspection. Through AA ISA group-wide configuration, at least one or more QoS forwarding classes with the "divert" option can be identified. The forwarding classes can be used for any AA subscriber traffic the service provider wants to inspect with Application Assurance.

Services and AA Subscribers

The 7750 SR/7450 ESS AA ISA provides the Layer 3-7 packet processing used by the Application Assurance feature set. Application Assurance is applied to IPv4 traffic on a per ESM subscriber/SAP/spoke SDP (AA subscriber) basis (non-IPv4 traffic is not diverted to AA and forwarded as if AA was not configured) where an AA subscriber may be contained in the following services:

- IES
- VPLS
- VLL Epipe and Ipipe
- VPRN

Application Assurance is supported with:

- Bridged CO
- Routed CO
- Multi-homed COs
- Layer 2/Layer 3 VPN service access points and spoke SDPs

The AA ISA feature set uses existing 7750 SR/7450 ESS QoS capabilities and further enhances them to provide application-aware traffic reporting and management on per individual AA subscriber, AA subscriber-type or group. A few examples of per-application capabilities within the above AA subscriber contexts include:

- Per AA subscriber, application traffic monitoring and reporting.
- Per application bandwidth shaping/policing/prioritization.
- Throttling of flow establishment rate.
- Limiting the number of active flows per application (such as BitTorrent, video or teleconference sessions, etc.).
- Application-level classification to provide higher or lower (including drop) level traffic management in the system (for example, IOM QoS) and network.

The following restrictions are noted.

• Application Assurance is not supported for tunneled transit traffic (GRE or L2TP tunnels using PPP or DHCP based policy) destined for a remote BRAS.

Spoke SDPs

AA on spoke SDP services allows AA divert of the spoke SDP, logically representing a remote service point, typically used where the remote node does not support AA. A given SAP/spoke can be assigned and app-profile, and when this app-profile is enabled for **divert** all packets to and from that SAP/spoke will be diverted to an AA ISA (for forwarding classes that are configured as divert eligible).

Table 6 shows spoke SDP divert capabilities.

Table 6: Spoke SDP Divert

	Connected to Service							
Access Node Service (spoke SDP type)	Epipe	VPLS	IES	VPRN	Іріре			
Epipe (Ethernet spoke)	Y	Y	Y	Y	Y			
Ipipe (IP spoke)	N/A	N/A	Y	Y	Y			
VPLS (Ethernet spoke)	N/A	Y	Y	Y	Ν			

The following restriction is noted.

• Spoke SDP divert is only supported on services to/from IOM3-XP or newer IOMs or IMMs.

Transit AA Subs

A transit AA sub is an ISA local AA sub contained within a parent AA sub. There are two types of transit AA subs:

- Transit IP AA-subs: defined by Transit IP Policy as one or more /32 IP addresses per sub
- Transit Prefix AA-subs: defined by Transit Prefix Policy as one or more prefix IP addresses, used in business VPNs

A transit AA-sub incorporates the following attributes:

- Name
- IP address (one or more hosts)
- App-profile (note that the divert/no divert and capacity cost setting of the app-profile does not affect transit AA-subs since divert occurs only against the parent SAP).

When a SAP or spoke-SDP diverted to AA is configured with transit subs, that SAP or Spoke-SDP is referred to as the parent AA subscriber. Transit AA subs are supported on the following parent Layer 3 SAPs or spoke SDPs that support AA divert:

Table 7: Transit AA Subs Support

Transit Subscriber Type	Epipe	VPLS	IES	VPRN	lpipe
Transit IP	N/A	N/A	Y	Y	N/A
Transit Prefix	Y	Y	Y	Y	Y

The transit AA-subs within a given parent AA sub can be displayed using the **show aa group transit policy** or **transit-prefix policy** command.

For transit IP subscribers all packets are accounted for once in the ISA records. Therefore, transit IP AA sub counts do not count against the parent SAP in reporting. For transit prefix AA subscriber deployments using the remote-site command, traffic for the remote transit subs are processed and counted for both the local parent and the remote transit subscriber.

Transit AA-Sub App-Profile

The app-profile assigned to the aa-sub-id affects both stats and control of the policy. App-profiles are assigned to the transit AA-subs either explicitly when the transit-aa-sub is created, or by default (when not specified) according to a default app-profile configured in a transit-ip-policy or transit-prefix-policy. This allows transit AA subs to be treated with a different default app-profile than the app-profile (default or specified) set against the parent aa sub. The number of aa-sub stats used per ISA is proportional to the number of AA subscribers including transit subscribers subs are added.

ASO policy override is supported for static transit subs.

Transit IP Policy and Transit Prefix Policy

A transit policy is associated with the parent (divert) SAP/SDP to define how transit AA subs are created within that parent. The transit policy must be defined in the config>app-assure>group context before it can be assigned to a parent. Transit IP subs can be created by the following methods:

- Static CLI/SNMP configuration of a transit aa-sub is done within the transit-ip-policy
- Dynamic DHCP authentication
- Dynamic RADIUS accounting to PCRF

Transit prefix subs are created by static CLI/SNMP configuration of a transit aa-sub within the transit-prefix-policy. The transit prefix policy follows IP filter conventions for first match and ordering of entries. While for residential /32 transits if there is an IP address conflict between any static prefix transit subs, the latter config will be blocked, for business transit subs multiple overlapping address entries are allowed to enable longest match within subnets. IP addresses for a VPN site as an AA-sub are configured with the transit prefix policy. There are two options:

- aa-sub-ip is used when the site is on the same side of the system as the parent SAP
- aa-network-ip is used when the site is on the same opposite of the system as the parent SAP

A given transit prefix subscriber may only have either aa-sub-ip entries or aa-network-ip entries but not both.

The IP addresses defined in the transit-ip-policy for a transit sub are full /32 IP addresses. The IP addresses defined in the transit-prefix-policy for a transit sub are any length from /0 to /32.

Multiple IP addresses (from any prefix/pool) can be assigned to a single transit AA sub. IP addresses must be unique within a transit policy, but can be re-used in separate policies (since they have parent specific context).

The transit policy contains the default app-profile for the transit sub if a transit policy is created but app-profile is not specified. An app-profile can be later explicitly assigned to the transit sub after the sub is created (using RADIUS COA, DHCP or static).

For dynamic transit ip subs, a sub-ident-policy (also used by ESM to associate sub ID policies to a SAP) can now also be associated with the AA-sub parent by defining the sub-ident policy in the transit IP policy. This determines how sub identifying strings are derived from DHCP option 82 fields. The policy also contains app-profile-map which maps the strings to the defined app-profiles. Transit subs do not use the sla-profile or sub-profile aspects of the sub-ident-map.

In the case of multi-homed transit subs, the transit-ip-policy must be the same on both nodes of the multi-homed parent link to ensure consistency of sub context and policy.

There are no configurable limit hosts per sub per sub (this is similar to lease-populate which limits the number of dynamic hosts per SAP), or, limit the number of transit subs per transit ip policy (parent). This is a function for the PE doing subscriber management.

If transit sub resource limits are exceeded (hosts per sub, or subs per ISA) the transit sub creation is blocked (for both static and dynamic models).

There is a per-ISA group/partition show list of AA-subs in a transit-ip-policy which includes a parent field for transit subs (static versus dynamic identified).

Persistent AA statistics is supported dynamic transit AA subs, ensuring that accounting usage information is not lost when the sub disconnects prior to reporting interval end.

static-remote-aa-sub Command

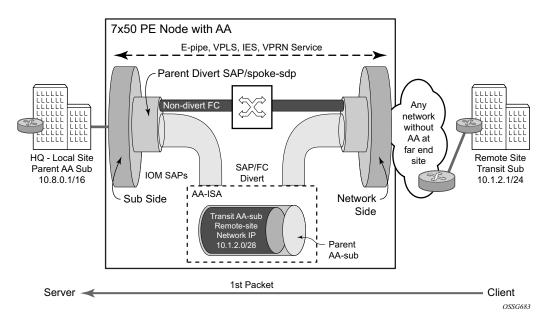


Figure 13: static-remote-aa-sub Usage Topology

This command enables unique ISA treatment of transit prefix subscribers configured on the opposite (remote) side of the system from the parent SAP/spoke SDP. Provisioning a transit sub as remote-aa-sub within a transit prefix policy enables the ISA to treat any network IP-based transit subs in the following ways:

- Treat packets for the parent aa-sub independent of whether transits are also configured (stats and policers for parent work as usual).
- Subsequently treat the same packet as a transit-sub packet when matching to a configured transit sub (stats, policers).
- Allows natural direction of the packet for both the parent aa-sub and the transit-aa-sub, as shown in Figure 13, where a packet from a remote client to a local server will be seen as to-sub for the parent, and from-sub for the transit sub that is logically at the far end site.
- Correct directionality of packet ID for all aa subs allows proper operation of app-filter flow-setup-direction

Static Transit AA-Sub Provisionings

Static (through CLI/SNMP) provisioning of transit AA-subs is supported. A profile policy override to set policy characteristics by ASO (as opposed to within an app-profile) is supported only for statically configured transit AA subs.

If there is an IP address conflict between a static and dynamic transit sub, the static takes precedence (per ESM). If the static is configured first, the dynamic transit sub will be rejected. If the dynamic is created first, a warning is provided before removing the dynamic transit sub and notifying the sub-manager by COA failure.

DHCP Transit IP AA-Subs at DHCP Relay Node

DHCP-based transit sub creation provides a sub ID and lease time for IP addresses correlated to the ESM/subscriber context in the PE.

The 7750 DHCP relay agent creates dynamic DHCP AA-subs when the DHCP ACK is received from the DHCP server, including the sub name, IP address and app-profile from DHCP Option 67 (if present) when the DHCP ACK messages passes through AA node to the downstream subscriber-edge node. If there is no app-profile assigned when the transit aa-sub is created, a default transit aa-sub app-profile is used (configured in the transit-ip-policy assigned against the divert parent aa-sub).

This is compatible with the ESM 7x50 edge as well as third-party BRAS and CMTS.

Dynamic AA-sub stats records are persistent across modem reset/session releases. The end of accounting records are created when transit subs are released.

Multiple IPs per transit AA sub are determined by seeing a common the DHCP Option 82 cct ID.

RADIUS Transit AA-Subs

Transit subs can be dynamically provisioned by RADIUS accounting start messages forwarded by the RADIUS AAA server to a RADIUS sub-manager function at the OSS layer (5780 DSC). This RADIUS sub manager manages dynamic transit AA subs on the appropriate ISA and transit-ippolicy based on the RADIUS accounting information. The interface for the sub manager to configure transit AA subs is RADIUS COA messages, which are acknowledged with a COA success message to the sub manager.

If a dynamic transit sub cannot be created as requested by a COA due to resource constraints or conflicts, the node replies to the sub manager with a COA fail message so that retries will not continue. This message should contain information as to the cause of the rejection. Multiple IPs per sub are allowed when common sub-ID names are seen, but with differing IP hosts.

When a RADIUS update/COA message is seen, it could contain a modified IP address or appprofile for an existing transit sub which is accepted without affecting transit AA subscriber statistics. These transit AA-subs are removed by the sub manager when a RADIUS accounting stop message is received.

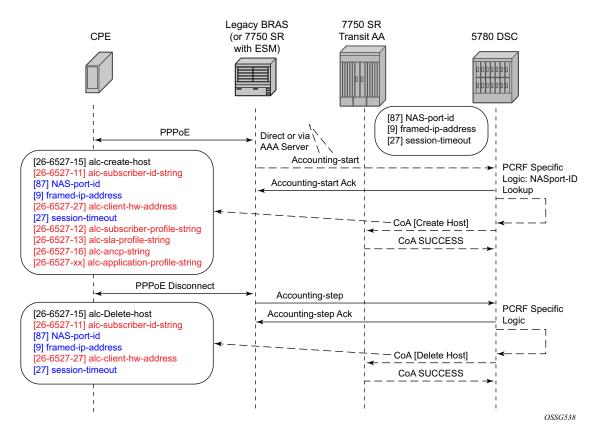


Figure 14: RADIUS COA Example

The attributes in RADIUS COA that identify the downstream transit AA-subs are:

- Downstream BRAS/ CMTS: NAS-port-ID
- IP address: framed-ip-address
- Subscriber ID: per RADIUS accounting sub-id-string

Seen-IP RADIUS Notification

Seen-IP transit subscriber notification provides RADIUS Accounting Start notification of the IP addresses and location of active subscribers within a parent AA service. This allows a PCRF to dynamically manage RADIUS AA subscriber policy (create, modify, delete) without requiring static network topology mapping of a subscriber edge gateway to the parent transit service.

When detect-seen-IP is enabled within a transit policy, the ISA will detect IP flows on a AA parent subscriber that do not map to an existing transit AA-subscriber. It will then use a simple RADIUS Accounting Start notification from the transit AA node to the PCRF to initiate subscriber creation, providing information on the location of the transit subscriber traffic. This provides notice for subscriber authentication changes such as new subscriber session, or new host IP addresses added to an existing aa-sub, while being independent of the network topology for how the BNG is homed into the transit AA nodes.

The RADIUS Accounting Start message is sent to the RADIUS Server referenced by the specified seen-ip-radius-acct-policy. This RADIUS message contains the following information about the flow:

- subscriber-side IP address
- Parent SAP/Spoke-SDP ID (NAS Port ID)
- IP address of node making the request
- Peer SAP/Spoke-SDP ID (NAS Port ID) if configured
- Peer IP address of SR making the request if configured
- AARP ID if configured

Transit AA-Sub Persistence

Transit AA subs can be persistent within a single node, since, in some cases, there is not a dualnode BNG subscriber redundancy configuration. This allows a single node that has dynamically created transit subs to retain the subscriber state, context, and stats across a node or ISA reboot.

If dynamic transit AA subs are released, renewed or otherwise changed during an outage or reboot of a transit AA node, the sub manager will notify the transit node of these changes.

Prefix transit subs are not affected by persistence since they can only be statically configured.

Policers for Transit AA-Subs

AA-sub per-subscriber policers can provide per SAP policing for the parent SAP, with transit AAsubs each supporting distinct per-sub policers within the parent (packets are only processed once against one aa-sub – the parent or the transit sub). Packets matching transit AA subs and policers will not be included in a parent policer.

There is no policer hierarchy unless system wide policers are referred to by both the parent aa-sub and transit aa-sub. When the remote-site configuration is not used, system policers can be used to police all traffic for a site containing transits, subject to constraints on system policer scale.

When the remote-aa-sub config is used, the parent owns all packets for stats and policing, so any transit sub configuration within the parent does not affect the stats or policers. AA policers are supported on a transit subscriber basis, across all (multiple) IP prefixes per sub.

ISA Host IOM for Transit Subs

The AA divert IOM is not impacted by transit AA subs in the divert parent. The ISA host IOM egress datapath functions to convert the parent SAP into transit AA-subs that are then handled by the ISA consistent with all other AA-sub features. The ISA itself treats all AA-subs equally regardless of whether the AA sub is from ESM, from a SAP, or from a transit subscriber in a parent SAP/spoke.

Prefix transit subs can only be created on IOM3-xp as host IOM. Asymmetry removal requires IOM3-xp as both host and divert IOM

AA Subscriber Application Service Definition

- Application Profile on page 69
- Application Profile Map on page 71
- Application Service Options (ASOs) on page 71
- ASO Overrides on page 75

Application Profile

Application profiles enable application assurance service for a given ESM subscriber, Service Access Point or spoke SDP (AA subscriber). Each application profile is unique in the system and defines the AA service that the AA subscriber will receive. An ESM subscriber can be assigned to an application profile which affects every host of the particular subscriber. For SAP or spoke SDP AA subscribers, an application profile can be assigned which affects all traffic originated/destined over that SAP or spoke SDP. By default, ESM subscribers, SAPs or spoke SDPs are not assigned an application profile.

The following are main properties of application profiles:

- One or more application profiles can be configured in the system.
- Application profiles specify whether or not AA subscriber's traffic is to be diverted to Application Assurance.
- Application profiles are defined by an operator can reference the configured application service options (ASO) characteristics (see Application Service Options (ASOs) on page 71.
- Application profiles must only be assigned once AA resources (AA ISA cards) are configured.
- App-profiles can be assigned a capacity cost used for subscriber load balancing among ISAs within the AA group. (See ISA Load Balancing on page 43.)

ESM includes an application profile string. The string points to an application profile preprovisioned within the router and is derived by:

- Parsing the DHCP Option 82 sub-option 1 circuit ID payload, vendor specific sub-option 9, or customer-defined option different from option 82, during authentication and the DHCPDISCOVER, as well as re-authentication and the subscriber's DHCPREQUEST.
- RADIUS using a new VSA. [26-6527-xx] alc-application-profile-string
- Inherited by defaults in the **sap>sub-sla-mgmt** context, to allow default application profile assignment if no application profile was provided.
- Static configuration.

Mid-session (PPP/DHCP) changes to the application profile string allows:

- Modification of the application profile a subscriber is mapped to and pushes the change into the network as opposed to waiting for the subscriber to re-authenticate to the network.
- Change to the subscribers application profile inline, without a need for the subscriber to re-authenticate to RADIUS or perform any DHCP message exchange (renew or discover) to modify their IP information.

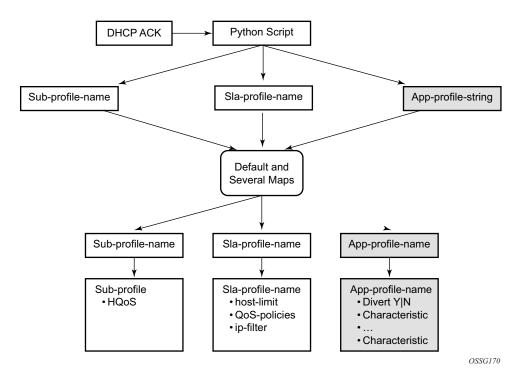


Figure 15: Determining the Subscriber Profile, SLA Profile and Application Profile of a Host

Application Profile Map

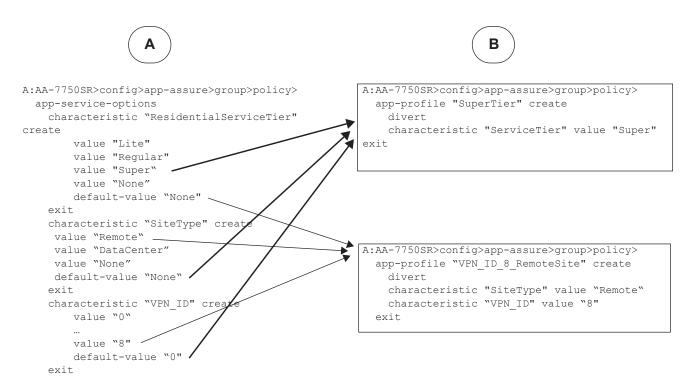
Application Assurance adds new map (app-profile-map) application profile command to associate an *app-profile-string* from dynamic subscriber management to a specific application profile using its app-profile-name that has been pre-provisioned. The application profile map is configured in the **config>subscr-mgmt>sub-ident-pol** context.

The pre-defined subscriber identification policy has to be assigned to a SAP, which determines the sub-id, sub, sla, and app-profiles.

Application Service Options (ASOs)

ASOs are used to define service provider and/or customer visible network control (policy) that is common between sets of AA subscribers (for example, upstream/downstream bandwidth for a tier of AA service). ASO definition decouples every AA subscriber from needing subscriber-specific entries in the AQP for standard network services.

As an example, an operator can define an ASO called ServiceTier to define various HSI services (Super, Lite, etc.) (Figure 16-A). The operator can then reference these defined ASOs when creating the App Profiles that are assigned to AA-subscribers (Figure 16-B).





Then, the defined ASOs are used in the AQP definition to determine the desired treatment / policy (Figure 17).

```
app-qos-policy
   entry 50 create
     description "Limit downstream b/w for Super sub-
scribers"
       match
          traffic-direction network-to-subscriber
          characteristic "ServiceTier" eq "Super"
       exit
       action
           bandwidth-policer "SuperDown"
       exit
       no shutdown
   exit
   entry 110 create
       match
           application-group eq "Tunneling"
           characteristic "SiteType" eq "Remote"
       exit
       action
           remark fc af
       exit
       no shutdown
    exit
```

Figure 17: AQP Definition Example

Alternatively, if ASOs were not used in the previous example, then the operator would have to define a unique AQP entry for every subscriber. Each of these AQPs will have its "match" criteria setup to point to the subscriber ID, while the action for all of these unique AQPs will be the same for the same service (for Tier 1 service, the policer bandwidth will be the same for all Tier 1 AA subscribers) (Figure 18).

```
7750SR>config>aa>group>policy>aqp>
 entry 100 create
   match
    aa-sub eq "sub 1"
   exit
   action
    bandwidth-policer "superDown"
   exit.
   no shutdown
 exit
 entry 101 create
  match
    aa-sub eq " sub 2"
   exit
   action
    bandwidth-policer "superDown"
   exit
   no shutdown
 exit
 entry 102 create
   match
    aa-sub eq " sub 3"
   exit
   action
    bandwidth-policer "superDown"
   exit
   no shutdown
```

Figure 18: Single ASO Example

The example in Figure 18, shows how the use of just a single ASO can save the user from having to provision an AQP entry every time a subscriber is created.

Other example uses of ASO entries include:

- Entry per application group that is to be managed, such as VoIP, P2P, HTTP.
- Several entries where specific applications within an application group can individually be managed as service parameters, for example, HTTP content from a specific content provider, or streaming video from network television or games.
- HSI tiers (for example, Gold, Silver, and Bronze for specifying bandwidth levels).
- VPN customer ID.

Application characteristics are defined as specific to the services offered within the operatorp network. The operator defines ASO characteristics and assigns to each ASO one or more values to define service offering to the customers.

The following are the main elements of an ASO:

- A unique name is applied to each characteristic.
- The name is unique to the group-partition-policy, but the expectation is that characteristics will be consistent network wide.
- Operator-defined values (variables) are defined for each characteristic and are unique to each characteristic. A default value must be specified from the set of the values configured.

The following lists how ASO characteristics are used:

- Application service options are used as input to application profiles.
- AQP rule sets also use the ASO characteristics to influence how specific traffic is inspected and policies applied.
- Multiple ASO characteristic values are allowed in a single rule.

Syntax checking is performed when defining application profiles and AQPs that include application characteristics. This ensures:

- The characteristic is correctly identified.
- In an app-profile and app-qos-policy when specifying a characteristic, the value must be specified. The "default-value" applies if a characteristic is not specified within an app-profile.

ASO Overrides

This feature enables individual attributes/values to be set against an aa-sub for business AA complementary to using app-profiles. The aa-sub types supported are provisioned business AA SAPs and spoke SDPs, and statically-provisioned transit AA subs.

Application profile assignment is still used to obtain the following information:

- The application-assurance group [and partition] the SAP/spoke SDP is being assigned to
- Whether the traffic should be diverted or not
- Capacity-cost (for load balancing to a multi-isa group)

The information configured in the app-profile is also used, but the following can be overridden:

• ASO characteristics and values (these are from the policy defined in the group and partition)

The overrides are specific to a single divert aa-sub (or parent of transit AA subs). It does not affect any other aa-sub or the app-profile config itself.

Typically the ASO characteristics in the app-profile would not be specified, thus leaving all characteristics at their default values. This is not mandatory though and the app-profile could specify any ASO characteristic and non-default value.

The AA app-qos-policy has entries that can refer to ASO characteristics (attributes) and values in their match criteria. In the absence of any individual attribute/value override, an aa-sub will continue to work as before - using the ASO characteristics/values defined inside the app-profile assigned to them. With overrides, the aa-sub attributes used in app-qos-policy lookups are the combination of the following:

- The characteristics/values from the app-profile,
- Any specific characteristics and values overridden for that aa-sub.

Show command output display the combined set of attributes that apply to the aa-sub.

The **override** commands can only be used if there is already an app-profile assigned to the aa-sub, otherwise, the overrides are rejected.

The app-profile attribute override is assigned to a specific aa-sub (SAP, spoke SDP) within the AA Group:partition with where the subscriber exists. While subscriber names are unique, the Group:partition policy context where apps, app-profiles and ASO characteristics are defined is relevant to the override context.

AA-Sub Scale Mode

An AA VPN policy is generally administered using a per-site (aa-subscriber) policy attribute assignment (ASO override), as opposed to a service profile based model commonly used for residential services. Due to this, the number of attributes and values of ASOs that can be needed in an AA VPN service will be much larger than ASO scale needed for residential uses.

On the other hand, the number of AA subscribers needed per node and per ISA is much smaller for VPN services, and the size of each in bandwidth is generally much larger than residential.

In conjunction with App-profile ASO override, a new capability is added to place an AA-group into a mode optimized for VPN scale requirements:

config>aa>aa-group>aa-sub-scale {residential|vpn} (residential is default)

In the default residential mode, the limits are unchanged from previous releases.

Application Identification

This section discusses the following topics:

- Application Assurance Identification Components on page 79
- Protocol Signatures on page 81
- Custom Protocols on page 82
- Protocol Shutdown on page 83
- Supported Protocol Signatures on page 84
- Application Groups on page 84
- Applications on page 84
- Application Filters on page 85
- HTTP on page 86
- Charging Groups on page 87

Application identification means there is sufficient flow information to provide the network operator with a view to the underlying nature and value of the content. Application ID does not include:

- Anti-virus signatures per IPS/UTM.
- Content inspection (e-mail, text, picture, or video images). The payload data content of flows is typically not examined as part of the application identification.

Application Assurance can identify and measure non-encrypted IP traffic flows using any available information from Layer 2-Layer 7, and encrypted IP traffic flows using heuristic techniques.

Application Assurance attempts to positively identify the protocols and applications for flows based on a pattern signature observation of the setup and initial packets in a flow. The system correlates control and data flows belonging to the same application. In parallel, statistical and behavioral techniques are also used to identify the application. Until identified, the flow will not have a known application and will be treated according to the default policies (AQP policies defined using all or any ASO characteristics, subscriber Id and traffic direction as match criteria) for traffic for that AA subscriber, app-profile and direction (packets will be forwarded unless an action is configured otherwise). If the identification beyond OSI Layer 2is not successful, the flow will be flagged as an unknown protocol type, (for example unknown_tcp or unknown_udp). The unknown traffic is handled as part of all application statistics and policy, including generation of stats on the volume of unknown traffic.

Application Assurance allows operators to optionally define port-based applications for "trusted" TCP or UDP ports. Operators must explicitly identify a TCP/UDP port(s) in an application filter

used for "trusted" port application definition and specify whether a protocol signature-based application identification is to be performed on a flow or not. Two options are available:

- If no protocol signature processing is required (expected to be used only when (A) AQP policy must be performed from the first packet seen, (B) the protocol signature processing requires more than 1 packet to positively identify a protocol/application, and (C) no other application traffic runs over a given TCP/UDP port), the first packet seen by AA ISA for a given flow on that TCP/UDP port will allow application identification. The traffic for a given flow will be identified as "trusted tcp/trusted udp" protocols.
- If protocol signature verification of an application is required (expected to be used only when (a) AQP policy must be performed from the first packet seen, (b) the protocol signature processing requires more than 1 packet to positively identify a protocol/ application, but (c) other application traffic may run over a given TCP/UDP port, for example TCP port 80), the first packet seen will identify the application but protocol signature-based analysis continues. Once the identification completes, the application is re-evaluated against the remaining application filters allowing detection and policy control of unexpected applications on a "trusted" port.

At Application Assurance system startup or after an AA ISA activity switch, all open flows are marked with the "existing" protocol signature and have a policy applied according to an application based on the "existing" protocol until they end or the identification of an in-progress flow is possible. Statistics are generated.

From the first packet of a flow, a default per AA subscriber AQP policy is applied to every packet. Once an application is identified, subsequent packets for a flow will have AA subscriber and application-specific AQP applied. The AA-generated statistics for the flow with AA subscriber and application context are collected based on the final determination of the flow's application. A subset of the applications may be monitored on an ongoing basis to further refine the identification of applications carried with the traffic flow and to identify applications using an external application wrapper to evade detection.

Application Assurance Identification Components

Figure 19 shows the relationship between the Application Assurance system components used to identify applications and configure Application Assurance related capabilities. Each ID-related component is defined as follows:

- Protocol signatures
- Application filters
- Applications
- Application groups

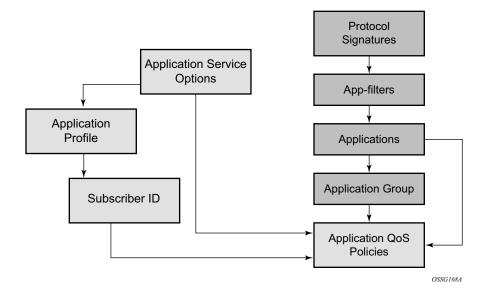


Figure 19: Policy Structure

Table 8 provides an overview of how those various components used in Application Assurance to recognize types of flows/sessions.

Term	Definition	Examples
Protocol Signature	Alcatel-Lucent's proprietary component of AA flow identification provided as part of AA S/W load to identify protocols used by clients. Where a protocol is defined as an agreed upon format for transmitting data between two devices.	Tftp, iMap, msn-msgr, RTP, emule, http_video, bittorrent, SIP Note : Alcatel-Lucent's protocol signa- tures do not rely on IP port numbers to identify a TCP/UDP port based proto- cols / applications in order to avoid eliminate false-positives but allow operators to define application filters if a port-based identification is deemed adequate (see an example below).
Application Filter	Operator configurable, optional compo- nent of AA flow identification that uses any combination of protocol signatures, server IP address and port, flow set-up direction, configurable expressions (for example an HTTP string match) to iden- tify user's traffic.	http_video + IP address of partner's video server or http_video + an HTTP string to identify partner's video con- tent TCP or UDP + TCP/UDP port number to identify a TCP or UDP based protocol or application.
Application	Operator configurable, optional compo- nent of AA flow identification that allows defining any specific forms of traffic to and from end user clients by combining application filter entries	Google Talk, POP3, YouTube, iTunes, Shoutcast
Application Group	Operator configurable, optional compo- nent of AA flow identification that allows grouping of similar end use applications using operator defined names and groups.	IM, Mail, Multimedia, P2P, Tunneling, Web, Other
Clients	End user programs that generate user traf- fic for applications and protocols, and that are used in a process of AA flow identifi- cation verification.	The list of clients is constantly evolving as new clients or versions are intro- duced in the marketplace. The follow- ing example illustrates clients that may be used to generate Application traffic matching BitTorrent application defined using BitTorrent and DHT pro- tocol signatures: Limewire, BitTorrent, Azureus, Ktorrent, Transmission, Utor-

Table 8: AA Flows and Sessions

rent

Protocol Signatures

The set of signatures used to identify protocols is generated by Alcatel-Lucent and included with the Application Assurance software load. The signature set includes:

- The protocols that can be identified with this load, using a combination of pattern and behavioral techniques. The protocols are used in generating statistics by protocol, and are used as input in combination with other information to identify applications.
- Pattern signatures are the set of pattern-match signatures used in analysis.
- Behavior signatures are the set of diagnostic techniques used in analysis.

Dynamic upgrades of the signatures in the system are implemented by invoking an **admin application-assurance upgrade** command and then performing AA ISA activity switches.

The protocol signatures are included in aa-isa.tim software load which is not tightly coupled with software releases allowing for protocol signature updates without upgrading and impacting of routing/forwarding engines as part of an ISSU upgrade that updates only the AA ISA software. Refer to upgrade procedures described in the 7750 SR and/or 7450 ESS Release Notes for detailed information.

Since protocol signatures are intended to be the most basic block of Application Identification, other AA components like Application Filters are provided to further customize Protocol Signatures allowing operators to customize their applications and to reduce a need for a new Protocol Signature load when a new Application may need to be identified. This architecture gives operators more flexibility in responding to ever changing needs in application identifications.

Signature upgrade without a router upgrade is allowed within a major router release independently of system ISSU limits. An AA ISA signature upgrade is supported before the first ISSU router release (for example, operators can upgrade signatures for pre-ISSU minor releases).

In addition, any router release from ISSU introduction release can run any newer aa-isa.tim image within the same major release by performing an aa-isa.tim single step upgrade. For example, release 8.4 may be upgraded in a single step to run release 8.14 of isa-aa.tim.

Each protocol, except internal protocols used for special-case processing statistic gathering (like "cut-though", for example), can be referenced in the definition of one or multiple applications (through the App-Filter definition). Assignment of a supported protocol to an app-filter or application is not mandatory. Protocols not assigned to an application are automatically mapped by the system to the default "Unknown" application.

Custom Protocols

Custom protocols are supported using configurable strings (up to 16 hex octets) for patternmatched application identification in the payload of TCP or UDP based applications (mutually exclusive to other string matches in an app-filter).

The match is specified for the "client-to-server", "server-to-client", or "any" direction for TCP based applications, and in the "any" direction for UDP based applications.

There is a configurable description and custom protocol id for a protocol, with configurable shutdown. When disabled, traffic is identified as if the protocol was not configured.

Custom protocols and ALU-provided protocols are functionally equivalent. Custom protocols are used in application definition without limitations (all app-filter entries except strings are supported). Collection of custom protocol statistics on a partition/ISA group/special study sub level is supported.

Protocol Shutdown

The protocol **shutdown** feature provides the ability for signature upgrades without automatically affecting policy behavior, especially if some or even all new signatures are not required for a service. All new signatures are disabled on upgrade by default to ensure no policy/service impact because of the signature update.

All protocols introduced at the R1 stage of a given release are designated as "Parent" signatures for a given release and cannot be disabled.

Within a major release, all protocols introduced post-R1 of a major release as part of any isaaa.tim ISSU upgrade are by default **shutdown**. They must be enabled on a per-protocol basis (system-wide) to take effect.

When shutdown, post R1-introduced protocols do not change AA behavior (app-id, policy, statistics are as before the protocol introduction), for example, traffic maps to the parent protocol on which the new signature is based. In cases where there is more than one parent protocol, all traffic is mapped to a single, most-likely, parent protocol. For example if 80% of a new protocol has traffic mapping to unknown_tcp, and 20% mapping to another protocol(s), unknown_tcp would be used as parent.

Enabling/disabling of a new protocol takes affect for new flows only. The current status (enabled/ shutdown) of a signature and the parent protocol is visible to an operator as part of retrieving protocol information through CLI/SNMP.

Supported Protocol Signatures

Protocol signatures are release independent and can be upgraded independently from the router's software and without impacting router's operations as part of an ISSU upgrade. A separate document outlines signatures supported for each signature software load (isa-aa.tim). New signature loads are distributed as part of the SR/ESS maintenance cycle. Traffic identified by new signatures will be mapped to an "Unknown" application until the AA policy configuration changes to make use of the newly introduced protocol signatures.

Application Groups

Application groups are defined as a container for multiple applications. The only application group created by default is **Unknown**. Any applications not assigned to a group are automatically assigned to the default **Unknown** group. Application groups are expected to be defined when a common policy on a set of applications is expected, yet per each application visibility in accounting is required. The application group name is a key match criteria within application QoS policy rules.

Applications

The application context defines and assigns a description to the application names supported by the application filter entries, and assigns applications to application groups.

- Application name is a key match criteria within application QoS policy rules, which are applied to a subscribers IP traffic.
- Each application can be associated with one of the application groups provided by Application Assurance.

The Application Assurance system provides no pre-defined applications other than **Unknown**. Applications must be explicitly configured. Any protocols not assigned to an application are automatically assigned to the default **Unknown** application. Alcatel-Lucent provides sets of known-good application/app-group configurations upon request. Contact the technical support staff for further information.

The applications are used by Application Assurance to identify the type of IP traffic within the subscriber traffic.

The network operator can:

- Define unique applications.
- Associate applications with an application group. The application group must already be configured.

Application Filters

Application filters (app-filter) are provided as an indirection between protocols and applications to allow the addition of variable parameters (port number, IP addresses, etc.) into an application definition. An application filter is a numbered rule entry that defines the use of protocol signatures and other criteria to define an application. Multiple rules can be used to define what constitutes an application but each rule will map to only one application definition.

The system concept of application filters is analogous to IP filters. Match of a flow to multiple rules is possible and is resolved by picking the rule with the lowest entry number that matches. A flow will only ever be assigned to one application.

The following criteria can be assigned to an application filter rule entry:

- Unique entry ID number
- Application name
- Flow setup direction
- Server IP address
- Server port
- Protocol signature
- IP protocol number
- String matches against Layer 5+ protocol header fields (for example, a string expression against HTTP header fields)

The application must be pre-configured prior to using it in an app-filter. Once defined, the new application names can be referenced.

HTTP

HTTP Protocol

The Hyper-Text Transfer Protocol (HTTP) has become the most significant protocol used on the Internet and has expanded its role beyond web browsing with a large number of applications using HTTP for a variety of functions on both desktop and mobile devices.

Application Assurance provides the tools required by residential, mobile and business VPN service providers to accurately classify any web-based applications regardless of where the content is stored and how it is delivered. This is done by using either the default protocol signatures delivered with the AA-ISA software or by defining string based signatures from the HTTP header information fields included in the HTTP request messages to further refine the detection.

HTTP Session Persistency

HTTP can use both non persistent connections and persistent connections. Non-persistent connection uses one TCP connection per HTTP request while persistent connection can reuse the same TCP connection for multiple HTTP request to the same server.

Nowadays most applications are using HTTP/1.1 and persistent connection but HTTP/1.0 and non-persistent connections remains on older software and mobile devices.

HTTP flows are classified in a particular application using the first HTTP request of the flow only by default. Optionally, the MS-ISA offers the flexibility to classify each HTTP request within the same flow independently using **http-match-all-request** feature.

HTTP Proxy Support

Application Assurance also supports traffic classification of HTTP between a subscriber and a web proxy. This feature is enabled by default, the ISA monitors and detects HTTP proxy flows automatically, each request within the same persistent connection to the proxy server is classified independently.

Charging Groups

Charging Groups allow usage accounting by application and/or app groups in a manner that does not affect app to app-group mapping. For example, AA app groups statistics for "Streaming Video" includes all streaming apps, independent of whether any specific application is 0-rated for charging. AA charging groups are used for charging related statistics.

As with app-groups, charging groups are defined under an AA policy context for an AA group or partition. Once defined, individual apps and app-groups can be associated with the desired charging group.

A default charging group can be specified for the AA policy to associate a charging group to any applications or app-groups that are not explicitly assigned to a charging group.

Charging groups are also assigned an export-id number for accounting export purposes.

If no export-id is assigned, that charging group cannot be added to the aa-sub stats RADIUS export-type. Once a charging group index is referenced, it cannot be deleted without removing the reference.

Statistics and Accounting

Application Assurance statistics provide the operator with information to understand application usage within a network node.

Application Assurance XML record accounting aggregates the flow information into per application group, per application, per protocol reports on volume usage during the last accounting interval. This information is then sent to a statistics collector element for network wide correlation and aggregation into customized graphical usage reports. Application Assurance uses and benefits from the rich 7750 SR/7450 ESS accounting infrastructure and the functionality it provides to control accounting policy details.

The following types of accounting volume records are generated and can be collected:

- Per ISA group and partition record for each configured application group
- Per ISA group and partition record for each configured application
- Per ISA group and partition record for each configured protocol
- Per each AA subscriber record with operator-configurable field content using custom AA records for operator-selected subset of protocols, applications and application groups.
- Per AA subscriber per each configured application record (special study mode)
- Per AA subscriber per each supported protocol record (special study mode)

Application Assurance supports RADIUS accounting export of per AA subscriber charging group statistics.

Each AA group:partition can be configured for AA-subscribers stats export by referencing both an accounting policy (for XML statistics) and/or a RADIUS accounting policy. In order to determine how to export various counters for subscriber AA statistics, an export-using keyword is used when enabling aa-sub level stats export to specify the export method to be used for each, whether accounting-policy or radius-accounting-policy.

Per AA flow statistics are provided as described in the cflowd section.

Refer to the 7750 SR/7450 ESS OS System Management Guide for information on general accounting functionality.

Per-AA-Subscriber Special Study

The system can be configured to generate statistical records for each application and protocol that the system identifies for specific AA subscribers. These capabilities are disabled by default but can be enabled for a subset of AA subscribers to allow detailed monitoring of those AA subscriber's traffic.

Per-aa-sub per-application and per-aa-sub per-protocol records are enabled by assigning individual AA subscribers to "special study" service lists. The system and ISA group limit the number of AA subscribers in this mode to constrain the volume of stats generated. When an AA subscriber is in a special study mode, one record for every application and/or one record for every protocol that are configured in the system are generated for that subscriber. For example, if 500 applications are configured and 200 protocols are identified, 700 records per AA subscriber will be generated, if the AA subscriber is listed in both the per-aa-sub-application and per-aa-sub protocol lists.

System Aspects

Application Assurance uses the existing redundant accounting and logging capability of the 7750 SR/7450 ESS for sending application and subscriber usage information, in-band or out-of-band. Application Assurance statistics are stored using compressed XML format with other system and subscriber statistics in compact flash modules on the redundant SF/CPMs. A large volume of statistics can be expected under scaled scenarios when per-AA-subscriber statistics/accounting is enabled.

AA accounting and statistics can be deployed as part of other system functionality as long as the system's function is compatible with AA accounting or as long as the system-level statistics can become application-aware due to, for example, AA ISA-based classification. An example of this feature interaction includes volume and time-based accounting where AA-based classification into IOM queues with volume and time accounting enabled can, for instance, provide different quota/ credit management for off-net and on-net traffic or white/grey applications.

Application Assurance XML Volume Statistics and Accounting

Application Assurance is configured to collect and report on the following statistics when at least one AA ISA is active. The default Application Assurance statistics interval is 15 minutes.

Statistics to be exported from the node are aggregated into accounting records, which must be enabled in order to be sent. By default, no records are sent until enabled. Each record template type is enabled individually to control volume of statistics to the desired level of interest. Only non-zero records are written to the accounting files for all AA subscriber based statistics to reduce the volume of data.

The operator can further select a subset of the fields to be included in per-AA-subscriber records and whether to send records if no traffic was present for a given protocol or application, for example, sending only changed records.

Each record generated contains the record fields as described in Table 9. The header row represents the record type.

Record Fields	Description	Group/Partition App Group	Group/Partition Application	Group/Partition Protocol	AA-Sub Custom	AA-Sub Special Study per App	AA-Sub Special Study Protocol	XML Name
Application Group	Name	Х						data name
Application	Name		Х			Х		data name
Protocol	Name			Х			Х	data name
Aggregation Type ID	ID (can be protocol, application, charging group or application group record)				Х			agg-type- name
# Active Subscribers	# of subscribers who had a flow of this category during this inter- val	Х	Х	Х				nsub
# allowed flows from-sub	# of new flows that were identi- fied and allowed	Х	Х	Х	Х	Х	Х	sfa
# allowed flows to-sub	As above in opposite direction	Х	Х	Х	Х	Х	Х	nfa

Table 9: Application Assurance Statistics Fields Generated per Record (Accounting File)

Record Fields	Description	Group/Partition App Group	Group/Partition Application	Group/Partition Protocol	AA-Sub Custom	AA-Sub Special Study per App	AA-Sub Special Study Protocol	XML Name
# denied flows from-sub	the # of new flows that were iden- tified and denied	Х	Х	Х	Х	Х	Х	sfd
# denied flows to-sub	As above in opposite direction	Х	Х	Х	Х	Х	Х	nfd
# Active flows from-sub	# of flows that were either: closed, opened & closed, opened, or continued during this interval	Х	Х	Х	Х	Х	Х	saf
# active flows to-sub	As above, in opposite direction	Х	Х	Х	Х	Х	Х	naf
Total packets from-sub		Х	Х	Х	Х	Х	Х	spa
Total packets to-sub		Х	Х	Х	Х	Х	Х	npa
Total bytes from-sub		Х	Х	Х	Х	Х	Х	sba
Total bytes to-sub		Х	Х	Х	Х	Х	Х	nba
Total discard packets from-sub		Х	Х	Х	Х	Х	Х	spd
Total short flows	Number of flows with duration <= 30 seconds that completed up to the end of this interval	Х	Х	Х	Х	Х	Х	sdf
Total medium flows	Number of flows with duration <= 180 seconds that completed up to the end of this interval	Х	Х	Х	Х	Х	Х	mdf
Total long flows	Number of flows with duration > 180 seconds that completed up to the end of this interval	Х	Х	Х	Х	Х	Х	ldf
Total discard packets to- sub		Х	Х	Х	Х	Х	Х	npd
Total discard bytes from- sub		Х	Х	Х	Х	Х	Х	sbd
Total discard bytes to-sub		Х	Х	Х	Х	Х	Х	nbd
Total flows completed	# of to- and from-subscriber flows that have been completed up to the reported interval.	Х	Х	Х	Х	Х	Х	tfc

Table 9: Application Assurance Statistics Fields Generated per Record (Accounting File)

Record Fields	Description	Group/Partition App Group	Group/Partition Application	Group/Partition Protocol	AA-Sub Custom	AA-Sub Special Study per App	AA-Sub Special Study Protocol	XML Name
Total flow duration	Duration, in seconds, of all flows that have been completed up to the reported interval.	Х	Х	Х	Х	Х	Х	tfd
From AA Sub: Maximum throughput byte count	Maximum of all total byte counts recorded for throughput intervals within this accounting interval for traffic originated by AA sub- scriber for a given application/ app-group. AA-ISA discarded traffic is not included.				Х			sbm
From AA Sub: Packet count correspond- ing to the max. throughput byte count interval.	Packet count for the throughput interval with the maximum byte count value for traffic originated by AA subscriber for the applica- tion/app-group. AA-ISA dis- carded traffic is not included.				Х			spm
To AA Sub: Max throughput time slot index	UTC time that corresponds to the end of the 5-minute throughput interval where the max through- put byte count was detected.				Х			smt
From AA Sub: Forwarding-class	Observed forwarding-class bits.	Х	Х	Х	Х	Х	Х	sfc
To AA Sub: Forwarding-class	Observed forwarding-class bits.	Х	Х	Х	Х	Х	Х	nfc
To AA Sub: Maximum throughput byte count	Maximum of all total byte counts recorded for throughput intervals within this accounting interval for traffic originated from Network towards AA subscriber for a given application/app-group. AA- ISA discarded traffic is not included.				Х			nbm

Table 9: Application Assurance Statistics Fields Generated per Record (Accounting File)

Table 9: Application Assurance Statistics Fields Generated per Record (Accounting File))
i and of Apphoant i for a stand of the stand	,

Record Fields	Description	Group/Partition App Group	Group/Partition Application	Group/Partition Protocol	AA-Sub Custom	AA-Sub Special Study per App	AA-Sub Special Study Protocol	XML Name
To AA Sub: Packet count correspond- ing to the max. Through- put byte count interval.	Packet count for the throughput interval with the maximum byte count value for traffic originated from network towards AA sub- scriber for a given application / app-group. AA-ISA discarded traffic is not included.				Х			npm
From AA Sub: Max throughput time slot index	UTC time that corresponds to the end of the 5-minute throughput interval where the max through- put byte count was detected.				Х			nmt
From AA Sub: Forward- ing-class	Observed forwarding-class bits.	Х	Х	Х	Х	Х	Х	Х
From AA Sub: Maximum throughput byte count	Maximum of all total byte counts recorded for throughput intervals within this accounting interval for all traffic originated by AA sub- scriber. AA-ISA discarded traffic is not included.				Х			sbm
From AA Sub: Packet count correspond- ing to the max. Through- put byte count interval.	Packet count for the throughput interval with the maximum byte count value for traffic originated by AA subscriber. AA-ISA dis- carded traffic is not included.				Х			spm
From AA Sub: Max throughput time slot index	UTC time that corresponds to the end of the 5-minute throughput interval where the max through- put byte count was detected.				Х			smt
To AA Sub: Maximum throughput byte count	Maximum of all total byte counts recorded for throughput intervals within this accounting interval for traffic originated from network towards AA subscriber. AA-ISA discarded traffic is not included.				Х			nbm

Record Fields	Description	Group/Partition App Group	Group/Partition Application	Group/Partition Protocol	AA-Sub Custom	AA-Sub Special Study per App	AA-Sub Special Study Protocol	XML Name
To AA Sub: Packet count correspond- ing to the max. Through- put Byte Count interval.	Packet count for the throughput interval with the maximum byte count value for traffic originated from network towards AA sub- scriber. AA-ISA discarded traffic is not included.				Х			npm
To AA Sub: Max throughput time slot index	UTC time that corresponds to the end of the 5-minute throughput interval where the max through- put byte count was detected.				Х			nmt
Forwarding Class		Х						fc

Table 9: Application Assurance Statistics Fields Generated per Record (Accounting File)

The records are generated per ISA group and partition, with an ISA group identified by the group ID (XML field name "aaGroup"), partition identified by the partition ID (XML field name "aaPart name" and per AA subscriber (if applicable) with the AA subscriber identified by the ESM subscriber name, SAP ID (XML field name "subscriber name", "sap name" or "spoke SDP ID" respectively).

The date, time, and system ID for the records will be visible as part of the existing accounting log capability, thus does not need to be contained inside the Application Assurance records themselves.

The Forwarding Class is included in AA XML records as generally a VPN interconnection SLA is a combination of Bandwidth connection at the site level and Forwarding Class to transport the traffic over the MPLS network, by mapping the end-customer DSCP or 802.1P traffic value into a given FC.

AA accounting stats of the application/application-group volume usage per forwarding class shows the exact volume of each application at the per FC level and better ties the AA reports to the VPN services and SLA.

This can also identify key applications using a non optimal FC over a given VPN/Site and allow the option for AA to remark these into a higher traffic class, with reporting per FC to show resulting use.

Configurable AA-Subscriber Statistics Collection

Existing average volume statistics collected over an accounting interval are extended to provide the maximum volume (bytes/packets) recorded for a throughput measurement period (5 minutes) within an accounting interval. These additional statistics improve accuracy for the access-pipe right-sizing service.

Maximum throughput statistics can be enabled for the selected applications and/or application groups enabled for custom per AA statistics. In addition, the operator can enable (disabled by default) per AA-subscriber "Max-throughput" statistics for total (/aggregate) subscriber traffic, independent of defined applications/application-groups.

Maximum throughput statistics records are allocated from the 2048K records available for use for per subscriber records.

Maximum throughput statistics are not provided for the protocols enabled for custom per AA statistics.

AA-Performance Record for ISA Load

The AA-performance statistics record provides visibility of ISA loading related statistics to allow operational monitoring and planning of ISA overload:

- 1. Provides end of reporting interval snapshot of current values of the parameters listed in below into a per AA-ISA Planning record. "Current" is the value of a counter at the end of the reporting interval, for rate based values this is the ~10sec short term current rate used in CLI statistics.
- 2. Provides time-based averages during record interval of the above values: Average(I)
- 3. Provides peak values of the above values in the reporting interval: Peak(I)

The 5670 RAM provides further analysis and thresholding triggers based on these ISA statistics, suitable for long-range planning trends such as average number of subs or peak numbers of flows.

The node per-ISA planning record values are cleared on accounting read (per all accounting records). Not reading the records means that the average and peak values are the values for the last reporting interval. The time last read is indicated in the record.

The AA performance planning record contains the following fields:

Parameter	Current	Average(I)	Peak(I)	
ISA ID				
active flows	# flows	# flows	# flows	
flow setup rate	flows/sec	flows/sec	flows/sec	
traffic rate	bits/sec	bits/sec	bits/sec	
Packet rate	packets/sec	packets/sec	packets/sec	
active subs	# subs	# subs	# subs	
downloaded subs	# subs	# subs	# subs	
flow resources in use (active flows + wildcard flows)	# flows			
ISA AA sub stats resource allocation	# stats records			
ISA capacity cost	sum of cost of active AA subs			
ISA Transit Subs	# subs			
diverted traffic	(packets, octets)			
entered ISA	(packets, octets)			

Table 10: AA Performance Planning Record Fields

Parameter	Current	Average(I)	Peak(I)
policy discards in ISA	(packets, octets)		
congestion discards in ISA	(packets, octets)		
error discards in ISA	(packets, octets)		
policy bypass errors	(packets, octets)		
returned traffic	(packets, octets)		
Volume cflowd			
Records reported	# records		
Reports dropped	# records		
Packets sent	# packets		
Comprehensive cflowd			
Records reported	# records		
Reports dropped	# records		
Packets sent	# packets		
TCP performance cflowd			
Flows not allocated	#flows		
Records reported	# records		
Reports dropped	# records		
Packets sent	# packets		
RTP performance cflowd			
Flows not allocated	#flows		
Records reported	# records		
Reports dropped	# records		
Packets sent	# packets		
Num of synchronization sources that had to be aborted	#SSRC aborted		

Table 10: AA Performance Planning Record Fields (Continued)

Parameter	Current	Average(I)	Peak(I)
Records sent (Note that the data name=collector address and port inserted in XML record.	#records to be collected (referenced by XML name)		
AA-Subs Created AA-Subs Deleted AA-Subs Modified seen-ip - requests sent seen-ip - requests dropped subscribers created subscribers deleted subscribers modified	<pre>#requests #requests #subs #subs #subs #subs</pre>		
transit-prefix v4 address count transit-prefix v6 address count transit-prefix v6 remote address count	#addresses #addresses #addresses		

Table 10: AA Performance Planning Record Fields (Continued)

RADIUS Accounting AA Records

AA RADIUS accounting provides per aa-subscriber level charging group statistics as well as application-group (AG) support into RADIUS accounting infrastructure and application group support. The primary use of this is to allow RADIUS accounting to be enhanced with AA information useful for usage-based billing plans, providing flexibility to charge and rate application content using IP subnets, HTTP URLs, SIP URIs and other AA identified applications.

The system can export AA accounting statistics using accounting policy records exported with RADIUS accounting. AA RADIUS accounting provides total volume broken out by charging groups which are mapped by application. AA RADIUS accounting is aa-sub-ID based, where the AA-sub context IPv4 and IPv6 host addresses for the sub are not reflected in RADIUS accounting.

AA RADIUS accounting is implemented using ALU Vendor Specific Attributes (VSAs). This provides all charging group counters for a given subscriber to be exported with a common accounting session ID. The following statistics are included in each record - accounting values are for forwarded packets (after AA policy):

- input octets (from-sub)
- input packets (from-sub)
- output octets (to-sub)
- output packets (to-sub)

RADIUS accounting is supported for all AA-sub types. RADIUS accounting is used to export of AA CG and AG (App-group) values at according to the RADIUS accounting policy interval. Charging groups statistics are exported in RADIUS accounting independent of app-groups (either or both can be enabled).

Cflowd AA Records

AA ISA allows cflowd records to be exported to an external cflowd collector. The cflowd collector parameters (such as IP address and port number) are configured per application assurance group. All cflowd records collected for both volume and per-flow performance (TCP and/or audio video) are exported to the configured collector(s). AA ISA supports cflowd Version 10/ IPFIX.

A cflowd record is only exported to the collector once the flow is closed/terminated.

TCP Application Performance

AA ISA allows an operator to collect per flow TCP performance statistics to be exported through cflowd v10/IPFIX.

The operator can decide to collect TCP performance for sampled flows within a TCP enabled group-partition-application/application-group. The flow sampling rate is configurable on per ISA-group level. For example a flow sample rate of 10 means that every 10th TCP flow is selected for TCP performance statistics collection. Anytime a flow is sampled (selected for TCP performance statistics collection) its mate flow in reverse direction is also selected. This allows collectors to correlate the results from the two flows and provide additional statistics (such as round-trip delay). Per-flow cflowd TCP performance records are exported to the configured collector(s) upon flow closure. The system can gather per flow TCP performance statistics for up to 307,200 concurrent flows.

Two configurable TCP flow sampling rates are available per AA ISA group. Applications and/or Application groups selected for TCP performance monitoring can use of one these two sampling rates. For example, important applications are assigned high sampling rates, while other TCP applications are subjected to TCP performance monitoring using a lower flow sampling rate.

Per-flow TCP performance can be enabled (or disabled), using one of two configurable sampling rates, per application/app-group per partition per AA ISA-group.

Volume Statistics

AA ISA allows an operator to collect per flow volume statistics to be exported for any group partition. The packet sampling rate is configurable per AA- ISA-group level. For example, a packet sample rate of 10 means that one of every 10 packets is selected for volume statistics collection. If a flow has at least a single packet sampled for cflowd volume statistics, its per-flow cflowd volume record is exported to the configured collector upon flow closure.

Comprehensive Statistics

AA ISA allows an operator to collect per flow comprehensive statistics to be exported through cflowd v10/IPFIX.

This record type facilitates two deployments scenarios:

- HTTP host and device info Using the new performance cflowd, operators can collect statistics regarding the host names (used, for example, in HTTP GET methods) and device types being used in different flows within the network. These per flow statistics are exported via IPFIX v10 cflowd formatted records to a cflowd collector (such as RAM DCP) to enable intelligent reporting on devices and host fields.
- 2. Scaling of cflowd In some situation, operators are mainly interested in augmenting the 5 Tuple IP flow information with AA classification of the flows in terms of application/ application group. While AA volume cflowd provides such a function, however it is enabled at AA-partition level, covering all traffic within a partition, which then prohibits the use of high sampling rates. Using AA comprehensive flow- sampled cflowd mechanism, operators can target (or exclude), within an AA partition, certain applications (/application groups) for sampling. Hence providing finer control at the application/ application group level, rather than at the partition level (case of volume cflowd).

The operator can decide to collect comprehensive statistics for sampled flows within an enabled group-partition-application/application-group. Parameters such as flow's applications/application groups, host fields (applicable to HTTP traffic only), subscriber's device type (when available), along with other general statistics such as flow's bytes/packets counts are collected in a comprehensive cflowd record.

The flow sampling rate is configurable on per ISA group level. For example, a flow sample rate of 10 means that every 10th flow is selected for comprehensive statistics collection. Any time a flow is sampled (selected for comprehensive statistics collection) its mate flow in reverse direction is also selected. The two flows are exported in a single cflowd record.

Per-flow comprehensive can be enabled (or disabled), using one of two configurable sampling rates, per application/app-group per partition per AA ISA-group.

Applications and/or Application groups selected for comprehensive statistics gathering can use one these two sampling rates. For example, important applications are assigned high sampling rates, while other applications are subjected to a lower flow sampling rate.

Audio/Video (A/V) Application Performance

AA-ISA integrates a third party audio/video performance measurement software stack to perform VoIP and video conferencing MOS-related measurements for RTP based A/V applications.

A passive monitoring technology estimates transmission quality of voice and video over packet technologies by considering the effects of packet loss, jitter and delay in addition to the impairments caused by encoding/decoding technology. A rich set of diagnostic data is provided that can be used to help network managers identify a variety of problems that could impact the quality of voice and video streams and/or service level agreements (SLAs).

This feature provides:

- Call quality analysis using optimized ITU-T G.107, such as listening and conversational quality MOS and R-factor scores MOS-LQ, MOS-CQ R-LQ and R-CQ.
- Measurements of perceptual effects of burst packet loss and recency using ETSI TS 101 29-5 Annex E Extensions
- Reporting of RTCP XR (RFC 3611, *RTP Control Protocol Extended Reports (RTCP XR)*) VoIP metrics payloads.

Once a flow terminates, AA-ISA formats the flow MOS parameters into a cflowd record and forwards the record to a configured IPFIX /10 cflowd collector (such as 5670 RAM). The collector then summarizes these records using route of interest information (source/destinations). In addition, RAM provides the user with statistics (min/max/avg values) for the different performance parameters that are summarized.

Two configurable RTP flow sampling rates are available per AA ISA group. Applications and/or Application groups selected for RTP performance monitoring can use one of these two sampling rates. For example, important applications (such as Cisco's Telepresence video conferencing or operator's VoIP service) are assigned high sampling rates, while other RTP applications are subjected to RTP performance monitoring using a lower flow sampling rate.

Like TCP performance, per flow audio/video performance can be enabled (or disabled), using one of two configurable sampling rates, per application/app-group per partition per AA-ISA-group.

The operator can decide to collect RTP A/V performance for sampled RTP flows within an RTP A/V enabled group-partition-application/application-group. The two available flow sampling rates is are configurable on per ISA group level. For example a flow sample rate of 10 means that every 10th RTP flow is selected for RTP performance statistics collection. Anytime a flow is sampled (selected for RTP A/V performance statistics collection) its mate flow reverse direction is also selected. When RTP dynamic payload types (RTP "PT") are used, only flows that use SIP to signal RTP codec can be selected for RTP performance measurement. Flows that use static RTP payload types can be selected for performance measurement regardless of the signaling channel used to setup the call. The system can gather per flow RTP A/V performance statistics for up to 6000 voice calls.

Application QoS Policy (AQP)

An AQP is an ordered set of entries defining application-aware policy (actions) for IP flows diverted to a given AA ISA group. The IP flow match criteria are based on application identification (application or application group name) but are expected to use additional match criteria such as ASO characteristic value, IP header information or AA subscriber ID, for example.

When application service option characteristic values are used in application profiles, the characteristics values can be further used to subdivide an AQP into policy subsets applicable only to a subset of AA subscribers with a given value of an ASO characteristic in their profile. This allows to, for example, subdivide AQP into policies applicable to a specific service option (MOS iVideo Service), specific subscriber class (Broadband service tier, VPN, Customer X), or a combination of both.

A system without AQP defined will have statistics generated but will not impact the traffic that is flowing through the system. However, it is recommended that an AQP policy is configured with at least default bandwidth and flow policing entries to ensure a fair access to AA ISA bandwidth/ flow resources for all AA subscribers serviced by a given AA ISA.

AQP rules consist of match and action criteria:

• Match: Refers to application identification determined by application and application group configuration using protocol signatures and user-configurable application filters that allow customers to create a wide range of identifiable applications. To further enhance system-wide per subscriber/service management user configurable application groups are provided.

An AQP consists of a numbered and ordered set of entries each defining match criteria including AND, NOT and wildcard conditions followed by a set of actions.

AQP Entry <#> = <Match Criteria> AND <Match Criteria> <action> <action>

OR match conditions are supported in AQP through defining multiple entries. Multiple match criteria of a single AQP entry form an implicit AND function. An AQP can be defined for both recognized and unrecognized traffic. IP traffic flows that are in the process of being identified have a default policy applied (AQP entries that do not include application identification or IP header information). Flows that do not match any signatures are identified as unknown-tcp or unknown-udp and can have specific policies applied (as with any other protocol).

• Actions: Defines AA actions to be applied to traffic, a set of actions to apply to the flows like bandwidth policing, packet discards, QoS remarking and flow count or/and rate limiting.

AQP Match Criteria

Match criteria consists of any combination of the following parameters:

- The source/destination IP address and port
- Application name
- Application group name
- One or more application service option characteristic and value pairs
- Direction of traffic (subscriber to network, network to subscriber, or both, or spoke SDP)
- DSCP name
- AA subscriber (ESM subscriber, SAP or spoke SDP)
- ip-protocol-num field in AQP matches allows more precise control of match criteria, e.g. to specify port or IP address matches specifically for either TCP or for UDP.
- charging-group allows policy control or enhancement to be applied to the set of traffic represented by a charging group.

AQP entries with match criteria that exclusively use any combination of ASO characteristic and values, direction of traffic, and AA subscriber define default policies. All other AQP entries define application aware policies. Both default and application aware policies. Until a flow's application is identified only default policies can be applied.

AQP Actions

An AQP action consists of the following action types. Multiple actions are supported for each rule entry (unlike ip-filters):

- Dual or single-bucket bandwidth rate limit policer
- Flow setup rate limit policer
- Total active flow count limit policer
- Remark QoS (one or a combination of discard priority, forwarding class name, DSCP). When applied, ingress marked FC and discard priority is overwritten by AA ISA and the new values are used during egress processing (for example, egress queueing or egress policy DSCP remarking). For MPLS class-based forwarding, ingress-marked FC is still used to select an egress tunnel.
- Drop (discard)
- None (monitor and report only)
- Source mirror for an existing mirror service
- HTTP Redirect

- URL-Filter (ICAP Category Based URL Filtering)
- HTTP Notification

Any flow diverted to an ISA group is evaluated against all entries of an AQP defined for that group at flow creation (default policy entries), application identification completion (all entries), and an AA policy change (all flows against all entries as a background task). Any given flow can match multiple entries, in which case multiple actions will be selected based on the AQP entry's order (lowest number entry, highest priority) up to a limit of:

- 1 drop action
- Any combination of (applied only if no drop action is selected):
 - \rightarrow Up to 1 mirror action;
 - \rightarrow up to 1 FC, 1 priority and 1 DSCP remark action;
 - \rightarrow up to 4 BW policers;
 - \rightarrow up to 12 flow policers.

AQP entries the IP flow matched, that would cause the above per-IP-flow limits to be exceeded are ignored (no actions from that rule are selected).

Examples of some policy entries may be:

- Limit the subscriber to 20 concurrent Peer To Peer (P2P) flows max.
- Rate limit upstream total P2P application group to 400kbps.

Remark the voice application group to EF.

Application Assurance Session Filter / Stateful Firewall

AA-ISA supports an AQP action called session filter. The session filter allows the ISA to act as a stateful firewall. AA FW provides stateful UDP/TCP, ICMP and SCTP inspection and protection, DoS attack protection, and application layer gateway support (ALG). For example, AA-FW can be configured to block unsolicited traffic and allows traffic to /from a subscriber (UE) only if it is initiated by the UE. This capability includes:

- any ip-protocol-num match
- ip-address match criteria: src-ip, dst-ip (IPv4 or IPv6 with masks)
- port number match criteria: src-port, dst-port (like SR ip-filters with lt,gt,eq,range)

Application Assurance Policers

The rate limit (policer) policy actions provide the flow control mechanisms that enable rate limiting by application and/or AA subscriber(s).

There are four types of policers:

Hardware Rate Steps

- Flow rate policer monitors a flow setup rate.
- Flow count limits control the number of concurrent active flows
- Single-rate bandwidth policers monitor bandwidth using a single rate and burst size parameters.
- Dual-rate bandwidth rate policers monitor bandwidth using CIR/PIR and CBS/MBS. These can only be used at the per-subscriber granularity.

Once a policer is referred to by an AQP action for one traffic direction, the same policer cannot be referred to in the other direction. This also implies that AQP rules with policer actions must specify a traffic direction other than the "both" direction.

Rate Range

Table 11 illustrates a policer's hardware rate steps for AA ISA:

_	naruware Kate Steps	(Rate Step x 0 to Rate Step x 127 and max)		
-	0.5Gb/sec	0 to 64Gb/sec		
	100Mb/sec	0 to 12.7Gb/sec		
	50Mb/sec	0 to 6.4Gb/sec		
	10Mb/sec	0 to 1.3Gb/sec		
	5Mb/sec	0 to 635Mb/sec		
	1Mb/sec	0 to 127Mb/sec		
	500Kb/sec	0 to 64Mb/sec		
	100Kb/sec	0 to 12.7Mb/sec		
	50Kb/sec	0 to 6.4Mb/sec		
	10Kb/sec	0 to 1.2Mb/sec		
	8Kb/sec	0 to 1Mb/sec		
	1Kb/sec	0 to 127Kb/sec		

Table 11: Policer's Hardware Rate Steps for AA ISA

Policers are unidirectional and are named with these attributes:

- Policer name
- Policer type: single or dual bucket bandwidth, flow rate limit, flow count limit.
- Granularity: select per-subscriber or system-wide
- Parameters for flow setup rate (flows per second rate)
- Parameters for flow count (maximum number of flows)
- Rate parameters for single-rate bandwidth policer (PIR)
- Parameters for two-rate bandwidth policer (CIR, PIR)
- PIR and CIR adaptation rules (min, max, closest)
- Burst size (CBS and MBS)
- Conformant action: allow (mark as in-profile)
- Non-conformant action: discard, or mark with options being in profile and out of profile

Policers allow temporary oversubscription of rates to enable new sessions to be added to traffic that may already be running at peak rate. Existing flows are impacted with discards to allow TCP backoff of existing flows, while preventing full capacity from blocking new flows.

Policers can be based on an AQP rule configuration to allow per-app-group, per-AA-sub total, per AA profile policy per application, and per system per app-group enforcement.

Policers are applied with two levels of hierarchy (granularity):

- Per individual AA subscriber
 - \rightarrow Per-AA-sub per app group/application or protocol rate
 - \rightarrow Per-AA-sub per application rate limit for a small selection of applications
 - → Per-AA-sub PIR/CIR. This allows the AA ISAAA ISA to emulate IOM ingress policers in from-sub direction.
- Per system (AA ISA or a group of AA subscribers)
 - \rightarrow Total protocol/application rate
 - \rightarrow Total app group rate

Flows may be subject to multiple policers in each direction (from-subscriber-to-network or from - network-to-subscriber).

In Figure 20, Application Assurance policers are applied after ingress SAP policers. Configuration of the SAP ingress policers can be set to disable ingress policing or to set PIR/CIR values such that AA ISA ingress PIR/CIR will be invoked first. This enables application aware discard decisions, ingress policing at SAP ingress is application blind. However, this is a design / implementation guideline that is not enforced by the node.

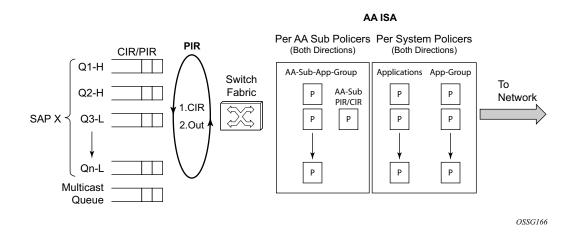
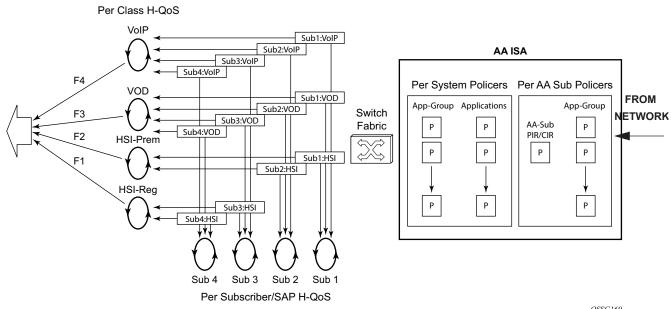


Figure 20: From-AA-Sub Application-Aware Bandwidth Policing

In the to-aa-sub direction (Figure 21), traffic hits the AA ISA policers before the SAP egress queuing and scheduling. This allows application aware flow, AA subscriber and node traffic policies to be implemented before the internet traffic is mixed with the other services at node egress. Note that AA ISA policers may remark out-of-profile traffic which allows preferential discard at an IOM egress congestion point only upon congestion.



OSSG169

Figure 21: To-AA-Sub Application-Aware Bandwidth Policing

Time of Day Policing Adjustments

Time-of-day changes to Application Assurance policing rates are supported through the use of time-of-day override in the policers, up to 8 overrides. Up to 8 overrides can be configured per policers each using either a daily or weekly time-range. The adjusted policing limits are applied immediately to any pre-existing or new flows.

Application Assurance HTTP Redirect

AA HTTP Policy Redirect

With AA-ISA HTTP policy based redirect feature, when HTTP flows are blocked, the user is directed to a web portal that displays relevant messages to indicate why the HTTP traffic is blocked, such as.: time of day policy to block youtub.com, top-up request, etc.

Without HTTP policy redirect, when HTTP flows are blocked, the subscriber application retries and before it times-out. The subscriber in most cases is unaware of the cause of this timeout. Frustration builds up and leads to increase calls to IT / operators help desk. That in turn, results in an increase in operator's OPEX. Hence, with HTTP policy redirect, the operator realizes savings related to decrease in network loading associated with retries as well as IT HELP desk OPEX savings. Above all, the operator retains happier and less frustrated customers / clients.

AA-ISA provides full customer control to configure an AQP action that redirects traffic that matches the AQP match criteria. Hence, the HTTP redirect service can applied at any level (application, application group, specific subscribers, specific source IP addresses) or any other AQP match criteria.

To illustrate, say the operator configures www.poker.com as a "gambling" app-group.

The operator configures AA_ISA to drop and redirect all HTTP traffic classified under "gambling" app-group to www.redirect.isp.com. When a client/subscriber initiates an HTTP GET for www.poker.com. Traffic to poker.com is dropped at the AA-ISA. AA-ISA issues a redirect to the client. [in the redirect, information about the user are encoded in the PATH message, such as www.poker.com, sub-ID, sub-type, reason for redirect (=AQP drop action) AA application name]. Client, unaware of the drop, responds to the redirect.

Redirect landing page explains to the user why the page at www.poker.com is not accessible. See Figure 22.

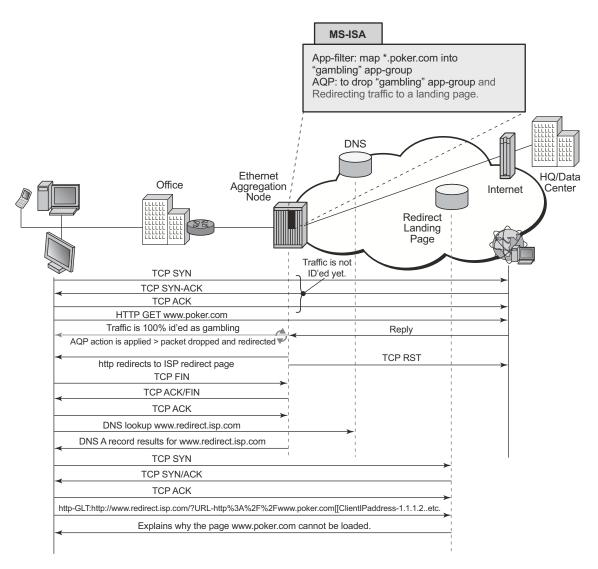


Figure 22: HTTP Redirect Due To URL Block

AA-ISA allows the operator to configure HTTP redirect policies. An HTTP redirect policy contains, most importantly, the HTTP host to be used for the redirect. Within the AQP actions, such polices can be linked (like policers). Redirect will take place only if the AQP configured matching criteria is met and the HTTP flow is dropped (due to other AQP actions, such as "drop", flow-count/rate policers). Obviously, redirect only applies to HTTP traffic. Non-HTTP flows (even if the conditions above are met) are not redirected (no redirect for RTSP traffic).

ICAP - Large Scale Category based URL Filtering

Large scale URL filtering is a common content filtering requirement from broadband, mobile, and business vpn operators that allows them to solve various use cases such as:

- Category based URL filtering: typically offered as an opt-in service by broadband or mobile operators to protect the subscribers from accessing selected category of URLs, such as, gambling, drugs, pornography, racism etc.
- Managed URL filtering service for Business VPN to prevent employee from accessing specific content.

Application Assurance provides both a cost efficient and best of breed content filtering solution to solve these use cases by enabling offline dedicated web filtering servers though the Internet Content Adaptation Protocol (ICAP). Using application assurance the operator does not need to deploy costly inline filtering appliances or a limited client software solution requiring maintenance and updates for a growing number of computing devices and operating systems (for example, laptop, smartphone, smartTV, tablets).

A high level packet flow diagram of the solution is shown in Figure 23. The AA ISA is the ICAP client and performs inline L7 packet processing functions while the ICAP application server is used for URL filtering offline, thus the application server does not need to be inserted in the data flow:

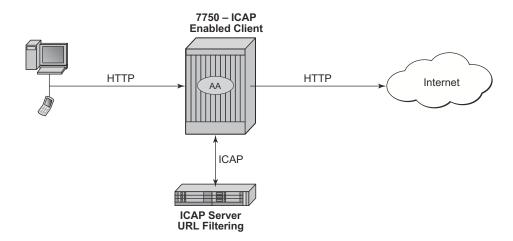


Figure 23: ICAP High Level Flow Diagram

The 7750 uses the Application Assurance capabilities to extract the URL from the subscriber's HTTP/HTTPs request and send an ICAP rating request to the ICAP server along with the subscriber-id information. The ICAP server can then return an accept or redirect response based on various criteria such as subscriber profile, URL categories, whitelist, blacklist, time of the day.

The ICAP response received by the 7750 ICAP client is used to either accept, redirect, or block the flow.

Note:

- Each HTTP request within a TCP flows are sent to the ICAP server for rating.
- HTTPs (SSL/TLS) ICAP Url-Filtering is limited to the domain name information.

AA HTTP 404 Redirect

HTTP status code-based redirect feature provides error resolution and search technology that enhances the internet experience for end customers while generating new revenue stream for the ISP.

Alcatel-Lucent's AA-ISA HTTP status code-based redirect feature, along with its partners Barefruit or Xercole, replaces unhelpful DNS and HTTP error messages with relevant alternatives, giving the user a search solution rather than a no direction. Customers benefit from an improved surfing experience as they are served relevant results that can help them find what they were looking for. The ISP, on the other hand, receives a share of the search revenue.

Every time an end-user clicks on a broken link ("Page Not Found"), an error page displays. Frequently, a search provider produces results, through a browser plug-in, for that user. This generates revenue for the search provider if the user clicks on a paid link.

With AA-ISA HTTP status code-based redirect feature, the user sees high-quality, relevant search results. In addition, instead of the search provider receiving all of the revenue, the ISP is paid every time a user clicks on a sponsored link.

AA-ISA provides full customer control to configure an AQP action that redirects traffic that matches the AQP match criteria (Figure 24). Hence, the HTTP redirect service can applied at any level (application, application group, specific subscribers, specific source IP addresses) or any other AQP match criteria.

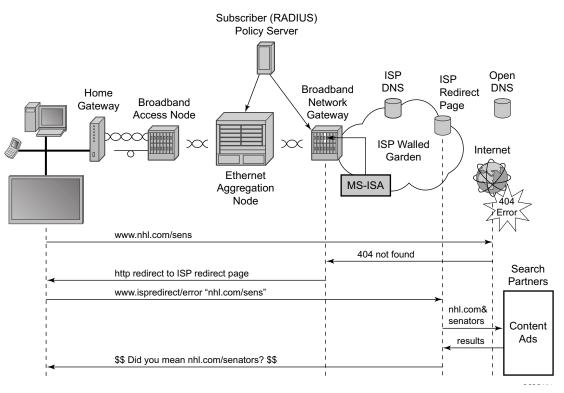


Figure 24: AQP Actions

HTTP headers are intercepted by AA-ISA on the return path from the requested web site. If the HTTP status code is a non custom 404, then the response is replaced with JavaScript that redirects the client to the Contextual Analysis Servers (Barefruit server). This redirect contains details of the original URI that gave rise to the 404 error.

The operator can configure AA-ISA HTTP 404 redirect to use either Barefruit or Xerocole partner contextual analysis servers. A redirect policy can be defined once at the AA group level (similar to policers), and then referenced as many times as needed in AQP actions. The system allows a maximum of one HTTP 404 redirect policy per AA group.

HTTP Notification

The AA ISA HTTP Notification policy based feature enables the operator to send in browser notification messages to their subscribers. The notification format can either be an overlay, a web banner, or a splash page, which makes HTTP notification less disruptive than standard HTTP redirection for the subscriber; both the original content and the notification message can be displayed at the same time while browsing.

There is a wide range of notification use cases in Broadband and Wifi networks to use this functionality such as fair use policy threshold warning, marketing and monetization messages, late bill payment notice, copyright infringement notice, operational outages.

The solution is based on two primary components being the AA ISA responsible for specific packet manipulation and a messaging server. The messaging server controls the message format and its content while the AA ISA modifies selected HTTP flows so that the subscriber transparently download a script located on the messaging server. This script is then executed by the web browser to display the notification message. The AA ISA only select specific HTTP request flows meeting the criteria of a web browser session compatible with in browser notification messages.

A high level view of the typical network elements involved in HTTP in browser notifications are describe in Figure 25:

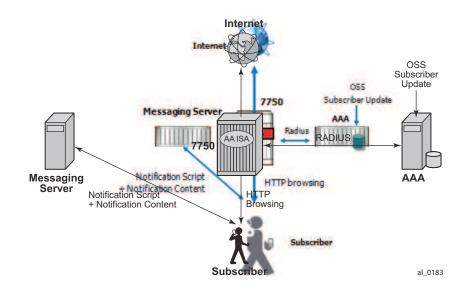


Figure 25: HTTP in Browser Notification - High Level

The AA-ISA provides full subscriber control to configure an AQP action enabling http notification policy based on specific app-profiles attributes (ASO characteristics), application, or

application group. The operator can dynamically modify the subscriber policy from the policy manager to enable/disable HTTP notification during the lifetime of the subscriber.

Notification Interval

The notification can be configured to be displayed either only once during the lifetime of the subscriber, or the operator can chose to configure a minimum interval in minutes in between notifications. When an interval in minutes is selected, the subscriber will continue to receive notifications messages while browsing.

HTTP Notification Example

To illustrate how HTTP notification works, the steps below describes a typical usage quota notification example with a subscriber reaching its monthly quota:

- AAA identifies that a particular subscriber is now over its quota.
- A Radius CoA message is sent from the AAA to the 7750 to modify the subscriber appprofile in order to enable HTTP notification.
- The AA ISA modifies the subscriber profile and enable HTTP notification for this subscriber.
- The notification message is displayed in the subscriber web browser while browsing (in the form of an overlay or web banner). The content of the notification includes a link to the operator web portal to acknowledge the reception of the overage notification.
- Until the subscriber clicks on the acknowledgment link, the AA ISA will continue to execute the same policy so that notification messages are displayed in the subscriber web browser at the configured interval.
- Once the subscriber has clicked on the link provided in the notification message, the provider OSS system updates the AAA which then sends a new CoA message to the 7750 in order to modify the subscriber app-profile.
- The AA ISA modifies the subscriber app-profile and disable HTTP notification for this subscriber.

HTTP Notification Customization through Radius VSA

The operator can customize the notification message per subscriber through the use a new radius VSA returned either at the subscriber creation time or within a CoA. This new VSA is a string appended automatically at the end of the script-url request made by the subscriber towards the messaging server, and it is not interpreted by the AA ISA. When received by the messaging server, it can be used to return specific content to the subscriber.

As an example, the HTTP Notification can be customized using the radius VSA to display location based information, and the messaging server can use this data to display content based on the desired location:

- Radius VSA: "location=SohoStation"
- Configured Script-URL: http://1.1.1.1/notification.js
- Subscriber HTTP request to the messaging server: http://1.1.1.1/notification.js?location=SohoStation

Per AA Subscriber Service Monitoring and Debugging

Operators can use AA-specific tools in addition to system tools that allow them to monitor, adjust, debug AA services.

The following are examples of some of the available functions:

- 1. Display and monitor AA ISA group status and statistics (AA ISA status and capacity planning/monitoring).
- 2. Clear AA ISA group statistics (clears all system and per-AA-subscriber statistics).
- 3. Special study mode for real-time monitoring of AA-subscriber traffic (ESM subscriber, SAP or spoke SDP).
- 4. Per AQP entry statistics for number of hits (flow matching the entry) and conflicts (actions ignored due to per flow action limit exceeded).
- 5. Mirror (all or any subset of traffic seen by an AA ISA group).
- 6. All the per-ISA statistics from the aa-performance record, for examining resource loading of each ISA
- 7. The top active AA-subscribers per ISA by bytes, packets or flows, for traffic in each direction

CPU Utilization

The ISA show status command displays per ISA CPU utilization by main tasks, to provide insight into what aspects of load may be loading the ISA. These are split into 2 main areas:

- Management CPU, which includes all tasks related to communication between the CPM and the ISA, with the following usage percentage reported:
 - \rightarrow System Various infrastructure and overhead work
 - → Management Managing AA policy, AA subscriber and trap configurations and handling tools requests
 - \rightarrow Statistics Collecting and reporting statistics and Cflowd reporting
 - \rightarrow Idle
- Datapath CPUs, which includes all tasks related to datapath packet and flow processing on the ISA, with the following usage percentage reported:
 - \rightarrow System Various infrastructure and overhead work
 - → Packet processing Receiving, associating with flows, applying application QoS policy and transmitting
 - → Application ID Using protocol signatures and other techniques to identify application/app-group and determine the application QoS policy.

CLI Batch: Begin, Commit and Abort Commands

The Application Assurance uses CLI batches capability in policy definition. To start editing a policy, a begin command must be executed. To finish editing either abort (discard all changes) or commit (accept all changes) needs to be executed. CLI batch commands/state are preserved on HA activity switch.

To enter the mode to create or edit policies, the **begin** keyword must be entered at the prompt. Other editing commands include:

- The **commit** command saves changes made to policies during a session. The newly committed policy takes affect immediately for all new flows. Existing flows will transition onto the new policy shortly after the commit.
- The **abort** command discards changes that have been made to policies during a session.

To allow flexible order for policy editing, the **policy>commit** function cross references policy components to verify, among others:

- Whether all ASO characteristics have a default value and are defined in the app-profile.
- Limits checking.

Application Assurance System Architecture